Towards Explainable Evaluation Metrics for Machine Translation

Christoph Leiter

CHRISTOPH.LEITER@UNI-MANNHEIM.DE

Natural Language Learning Group University of Mannheim B6 26, 68159 Mannheim, Germany

Piyawat Lertvittayakumjorn

PL1515@IMPERIAL.AC.UK

 $Imperial\ College\ London$

Marina Fomicheva

M.FOMICHEVA@SHEFFIELD.AC.UK

University of Sheffield

Wei Zhao WEI.ZHAO@ABDN.AC.UK

University of Aberdeen Heidelberg Institute for Theoretical Studies

Yang Gao

Royal Holloway, University of London

Steffen Eger Steffen.eger@uni-mannheim.de

University of Mannheim

Editor: Ivan Titov

Abstract

Unlike classical lexical overlap metrics such as BLEU, most current evaluation metrics for machine translation (for example, COMET or BERTScore) are based on black-box large language models. They often achieve strong correlations with human judgments, but recent research indicates that the lower-quality classical metrics remain dominant, one of the potential reasons being that their decision processes are more transparent. To foster more widespread acceptance of novel high-quality metrics, explainability thus becomes crucial. In this concept paper, we identify key properties as well as key goals of explainable machine translation metrics and provide a comprehensive synthesis of recent techniques, relating them to our established goals and properties. In this context, we also discuss the latest state-of-the-art approaches to explainable metrics based on generative models such as ChatGPT and GPT4. Finally, we contribute a vision of next-generation approaches, including natural language explanations. We hope that our work can help catalyze and guide future research on explainable evaluation metrics and, mediately, also contribute to better and more transparent machine translation systems.

Keywords: evaluation metrics, explainability, interpretability, machine translation, machine translation evaluation

1 Introduction

The field of evaluation metrics for Natural Language Generation (NLG), especially machine translation (MT) is in a crisis (Marie et al., 2021). Despite the development of multiple

© 2024 Christoph Leiter, Piyawat Lertvittayakumjorn, Marina Fomicheva, Wei Zhao, Yang Gao and Steffen Eger.

License: CC-BY 4.0, see https://creativecommons.org/licenses/by/4.0/. Attribution requirements are provided at http://jmlr.org/papers/v25/22-0416.html.

high-quality evaluation metrics in recent years (e.g., Zhao et al., 2019; Zhang et al., 2020a; Rei et al., 2020; Sellam et al., 2020; Yuan et al., 2021; Rei et al., 2023a; Kocmi and Federmann, 2023a), the Natural Language Processing (NLP) community appears hesitant to adopt them for assessing NLG systems (Marie et al., 2021; Gehrmann et al., 2023). Empirical investigations of Marie et al. (2021) indicate that the majority of MT papers relies on surface-level evaluation metrics such as BLEU and METEOR (Papineni et al., 2002; Banerjee and Lavie, 2005), which were created two decades ago, a trend that may allegedly have worsened in recent times. These surface-level metrics cannot (even) measure semantic similarity of their inputs and are thus fundamentally flawed, particularly when it comes to assessing the quality of recent state-of-the-art MT systems (e.g., Peyrard, 2019; Freitag et al., 2022), raising concerns about the credibility of the scientific field. We argue that the potential reasons for this neglect of recent high-quality metrics include: (i) non-enforcement by reviewers; (ii) easier comparison to previous research, for example, by copying BLEUbased results from tables of related work (potentially a pitfall in itself); (iii) computational inefficiency to run expensive new metrics at large scale; (iv) lack of trust in and transparency of high-quality black box metrics. In this work, we concern ourselves with the last-named reason, and address the *explainability* of such metrics.

In recent years, explainability has become a crucial research area in AI due to its potential benefits for users, designers, and developers of AI systems (Samek et al., 2018; Vaughan and Wallach, 2021). For users of the AI systems, explanations help them make more informed decisions (especially in high-stake domains) (Sachan et al., 2020; Lertvittayakumjorn et al., 2021), better understand and hence gain trust of the AI systems (Pu and Chen, 2006; Toreini et al., 2020), and even learn from the AI systems to accomplish tasks more successfully (Mac Aodha et al., 2018; Lai et al., 2020). For AI system designers and developers, explanations allow them to identify the problems and weaknesses of the systems (Krause et al., 2016; Han et al., 2020), calibrate the confidence of the systems (Zhang et al., 2020b), and improve them accordingly (Kulesza et al., 2015; Lertvittayakumjorn and Toni, 2021).

Explainability is particularly desirable for evaluation metrics. Sai et al. (2022) suggest that explainable NLG metrics should focus on providing more information than just a single score (such as fluency or adequacy). Celikyilmaz et al. (2020) stress the need for explainable evaluation metrics to spot system quality issues and to achieve a higher trust in the evaluation of NLG systems. Explanations indeed play a vital role in building trust for new evaluation metrics.² For instance, if explanations of the scores align closely with human reasoning and faithfully reflect a metric's internal decision process, this metric may be more likely to gain acceptance within the research community (see §2.2 for a definition of faithfulness and related terminology).

^{1.} As of now, there is no universally accepted definition of explainability in the AI community. In this work, we adapt the definition by Barredo Arrieta et al. (2020), which we discuss in §2.2.

^{2.} As an illustrating example, Moosavi et al. (2021) distrust using the metric BERTScore (Zhang et al., 2020a) applied to a novel text generation task, as it assigns a score of 0.74 to a nonsensical output, which could be taken as an unreasonably high value. While BERTScore may indeed be unsuitable for their novel task, the score of 0.74 is meaningless here, as evaluation metrics may have arbitrary ranges. In fact, BERTScore typically has a particularly narrow range, so a score of 0.74 even for bad outputs may not be surprising (BERTScore provides a scaling method that solves these issues to some degree). Explainability techniques would be very helpful in preventing such misunderstandings, e.g., by showing that the features BERTScore attends to align with human judgement.

By contrast, if faithfulness is given and the explanations are counter-intuitive, users and developers might lower their trust and be alerted to take additional actions, such as trying to improve the metrics using insights from the explanations or looking for alternative metrics that are more trustworthy. Furthermore, explainable metrics can be used for other purposes: for example, when a metric produces a low score for a given input, highlighted words (a widely used method for explanation, see §4) in the input are natural candidates for manual post-editing (when working with reference-free metrics, see §2.1).

This concept paper aims at providing a systematic overview of the existing efforts in explainable MT evaluation metrics and an outlook for promising future research directions. The main focus of this work lies on explainable evaluation metrics for MT, although many of our observations and discussions can likely be adapted to other NLG tasks.

We make the following contributions, outlined by the structure of our paper:

- §2 Background & Terminology: We give an overview of concepts important for explainable MT evaluation. We also highlight different goals and the audiences that require them.
- §4 Taxonomy: We provide a structured overview of previous efforts in explainable MT evaluation. An overview is shown in Figure 3. The process of selecting works for this taxonomy is described in §3 Literature Review & Selection.
- §5 Future Work: An analysis of underexplored research directions, and a collection of exemplary methods from other NLP domains to illustrate potential future paths. Here, we also discuss the usage of recent large language models (LLMs), like ChatGPT (OpenAI, 2023a) and GPT4 (OpenAI, 2023b).

We provide an overview of **Related Work** in §6 and a **Conclusion** in §7.

With this work, we aim to solidify the field of explainable MT metrics and provide guidance for researchers, e.g., metric developers, who aim to better understand and explain MT metrics, as well as users that want to employ explainability techniques to explain metric outputs. In the long term, we envision that our work will aid the development of improved MT metrics and thereby help to improve the quality of machine translations. Potentially, explanations can also aid other use cases such as translation selection and semi-automatic labeling (see §2.3). We also hope that our work will more generally inspire explainable NLG metric design.

2 Background & Terminology

In this section, we first introduce and relate definitions and dimensions of MT metrics and explainability, which we use in the later parts of the paper. Further, we collect goals and target audiences of explainable MT metrics.

2.1 Machine Translation Evaluation Metrics

MT metrics grade machine translated content, the *hypothesis*, based on ground truth data. Metrics can be categorized along several dimensions (e.g., Sai et al., 2022; Celikyilmaz et al., 2020). Here, we focus on a minimal specification that we will leverage later. A summary is shown in Table 1. Some parts of this section refer to explainability (see definitions in §2.2).

Dimension	Description				
Input type	Whether source, reference translation or both are used as ground				
	truth for comparison				
Granularity	At which level a metric operates: Word-level, sentence-level,				
	document-level				
Quality aspect	What a metric measures: Adequacy, fluency, etc.				
Learning objective	How a metric is induced: Regression, ranking, etc.				

Table 1: A typology of categorizations for evaluation metrics.

Input type We call a metric reference-based if it requires one or multiple human reference translations to compare with the hypothesis as ground truth, which can be seen as a form of supervision (e.g., Papineni et al., 2002; Zhao et al., 2019; Rei et al., 2022a). Reference-free metrics do not require a reference translation to grade the hypothesis (e.g., Zhao et al., 2020; Ranasinghe et al., 2020a; Belouadi and Eger, 2023). Instead, they directly compare the source to the hypothesis. In the literature, reference-free MT evaluation is sometimes also referred to as "reference-less" (e.g., Mathur et al., 2020) or "quality estimation" (e.g., Zerva et al., 2022). This dimension is important for explainable MT evaluation, as explainability techniques might need to consider which resources are available.

Granularity Translation quality can be evaluated at different levels of granularity: word-level, sentence-level and document-level. The majority of metrics for MT return a single sentence-level score for each input sentence (e.g., Zhao et al., 2019; Zhang et al., 2020a). Beyond individual sentences, a metric may also score whole documents (multiple sentences) (Jiang et al., 2022; Zhao et al., 2023). In the MT community, metrics that evaluate translations at the word-level (for example, whether individual words are correct or not) are also common (Turchi et al., 2014; Shenoy et al., 2021). Recently, there has been a tendency to compare metrics to human scores derived from fine-grained error analysis as they tend to correspond better to human professional translators (Freitag et al., 2021a). Metrics of higher granularity (e.g., word-level) provide more explanatory value than those of lower granularity, as they provide more details on which parts of the input might be translated incorrectly (e.g., Leiter, 2021; Fomicheva et al., 2021, 2022). Due to their prevalence, most techniques we describe in §4 target the explainability of metrics evaluated on sentence-level.

Quality aspect This refers to the properties a metric evaluates and measures, for example, human assigned adequacy (e.g., via direct assessment, see Graham et al. (2016), obtained from crowd-workers), fluency, or other aspects (such as relevance, informativeness, or correctness, mostly in other NLG fields) (e.g., Sai et al., 2022; Celikyilmaz et al., 2020). We use this dimension in §4, as metrics that report multiple quality aspects provide more information on specific translations, i.e., they have more explanatory value for potential users.

Learning objective Yuan et al. (2021) describe a further distinction based on the task

a metric is designed to solve (or how a metric is implemented) to achieve high correlation with human judgments. They identify the three tasks below.³

- Unsupervised Matching: They place all metrics that match hypothesis and reference tokens in this dimension, e.g., BLEU (Papineni et al., 2002) and BERTScore (Zhang et al., 2020a).
- Supervised Regression/Ranking: These models use supervised regression to train a metric to predict continuous values that directly correlate with human judgments from hypothesis and ground truth tokens. Alternatively, a metric may be trained to rank hypothesis sentences. For example, Rei et al. (2020) propose a ranking setup in which they minimize a loss that becomes smaller the greater the distance between embedding representations of the two sentences become. Especially in the MT community, metrics trained on human scores (e.g., COMET; Rei et al. 2022a) have become more and more dominant, while Belouadi and Eger (2023) argue that fully unsupervised metrics, i.e., metrics that were constructed without reference sentences, parallel data and human scores, are more widely applicable.
- Text Generation: Some metrics use the probability that a sentence is created by a text generation system with a paraphrasing or translation task as sentence-level score. For example, the probability of translating a source sentence into a hypothesis sentence with an MT model can be used as score. Yuan et al. (2021) place the metric PRISM (Thompson and Post, 2020) and their own metric BARTScore in this category. In contrast, some recent metrics are based on in-context learning and directly generate scores (e.g. Kocmi and Federmann, 2023a; Lu et al., 2023b).

The distinction of learning objectives is important for explainable MT evaluation, as the applicability of some explainers depends on the objective.

Sentence-level MT metrics also have multiple use cases; see Figure 1 (in the following, numbers written in brackets correspond to this figure). (1) One use case is to rate a single translated text, for example, in a scenario where a human user wants to check their own human⁴ translation or a translation they received by an MT model before using it in a downstream task (e.g., Murgolo et al., 2022; Zouhar et al., 2023). This setup can also be used to filter parallel corpora for high-quality training data of new MT models (e.g., Ramos et al., 2023; Peter et al., 2023). (2) A second, common use case is to rate a large number of translations of different texts by one MT system to obtain a system-level score (for example by averaging sentence-level scores) (e.g., Freitag et al., 2022). Then, different MT systems can be compared their system-level scores that were computed on the same corpus. (3) Another use case is to employ metrics in the training process of MT models, e.g., using reinforcement learning (e.g., Wu et al., 2018) or optimizing by computing derivatives with Gumbel-softmax (e.g., Jauregi Unanue et al., 2021). (4) The fourth use case is to use

^{3.} Chen and Eger (2023) argue for metrics induced from natural language inference (NLI) as a conceptual framework.

^{4.} Note, however, that humans might make different types of translation errors (Specia et al., 2018). Therefore, metric performance first needs to be evaluated for this use case.

the metrics in the decoding process of machine translation systems for reranking or with minimum Bayes risk decoding (Fernandes et al., 2022a).

The use cases can have different audiences and explainability might play a different role to them (see 2.2). For example, anyone might be a user that wants to rate a translation, but usually only certain user groups, such as translation experts or MT experts, want to rate a translation model.

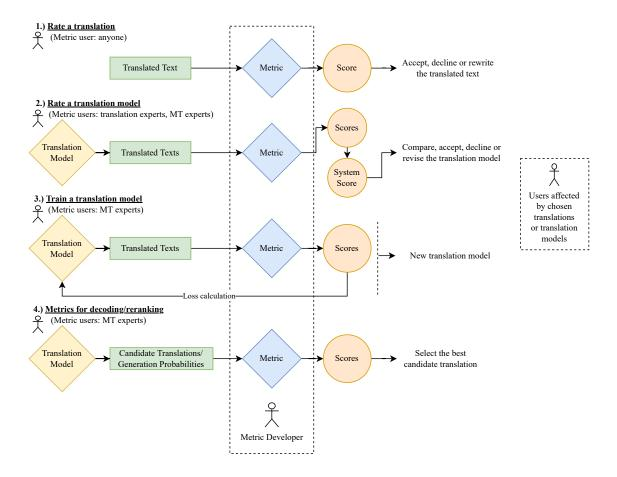


Figure 1: An overview of use-cases for MT metrics. In number 4, many candidate translations are produced for a single source. One of them is chosen as the main translation, via the metric.

2.2 Explainability

In this section, we (1) define explainability in the scope of this work, (2) discuss the definitions and roles of faithfulness and plausibility for explainable MT metrics and (3) contrast explainability with the terms robustness and fairness. Then, we (4) discuss the properties we use to structure and describe the taxonomy of prior works on explainable MT metrics

(see §4), namely explanation level, explanation type, model access and audiences. Based on (1), we decide on the scope of papers we include in the taxonomy in §3.

Explainability & interpretability Prior work has noted that the terms interpretability and explainability vary in definition and are sometimes used ambiguously throughout the literature (Barredo Arrieta et al., 2020; Jacovi and Goldberg, 2020; Vilone and Longo, 2021; Freiesleben and König, 2023). In this paper, we follow the notion of passive interpretability and active explainability (for example, Barredo Arrieta et al., 2020). In particular, we adapt the definition of Barredo Arrieta et al. (2020) as follows:

An *MT metric* is explainable if itself or some external instance, an *explainer*, can actively provide explanations that make its decision process or its output clearer to a certain audience.

This definition varies from Barredo Arrieta et al. (2020) in two aspects: (1) It includes external explainers (also called post-hoc methods) and (2) it includes explanations of the metric's output. We note that (2) is different from explaining the metric's decision process, as output explanations may not provide insights on how the metric works. Still, we include (2) in our explainability definition for two reasons. One is that there have already been multiple shared tasks and other works on metric explainability that only evaluate how plausible explanations explain the output of a metric (e.g., Fomicheva et al., 2020, 2021; Zerva et al., 2022; Xu et al., 2023). We want to accommodate these works in our definition. The other reason is that there are use cases for such explanations of the output (specifically for the goals of making metrics more accessible and semi-automatic labeling; see §2.3).

In contrast, a metric is interpretable if it can be passively understood by humans (for example, decision trees and k-nearest neighbors) (Barredo Arrieta et al., 2020). Modern MT metrics are mostly based on embeddings and black box language models, making them non-interpretable. The papers we categorize in this work generate explanations for MT metrics and their outputs, i.e., they consider explanability.

Faithfulness & plausibility An explanation is faithful if it accurately represents the reasoning process underlying a model's prediction(s) (Jacovi and Goldberg, 2020). In contrast, an explanation is plausible if it convinces its audience that a model's prediction is correct (Jacovi and Goldberg, 2021), i.e., if it aligns with human judgment. We illustrate the properties with the following example:

- Source: Things became complicated
- **Hypothesis**: Die Dinge bekamen kompliziert
- Metric(Source, Hypothesis) = 0.8
- Explanation 1: The word *became* is wrongly translated into *bekamen* instead of *wurden*. However, the meaning of the translation can easily be inferred. Therefore, on a scale of 0 to 1, a score of 0.8 is given.
- Explanation 2: The words *Die Dinge* have 8 letters. Therefore, a score of 0.8 is assigned.

In this example, the English source sentence was (wrongly) translated into the German hypothesis sentence. A metric grades the translation with a score of 0.8 and two explanations (here, natural language explanations) are provided. Comparing these explanations, explanation 1 is a more plausible description (to translation experts) of why the score of 0.8 was assigned, as it bases the score on translation errors. However, which of the explanations describes the metric more faithfully cannot be inferred from the text. For example, internally the metric could be relying on word lengths, making explanation 2 more faithful, even though it is linguistically non-sensical.

When explainability techniques are used for metrics, faithfulness is always desirable and often, depending on the goal of the explanations, required. Plausibility (to translation experts), on the other hand, is required for some goals and not important for others (see §2.3).

As a side note, "complete faithfulness" of an explainability technique may never be established because it would require capturing the full decision process, e.g., of neural networks, in human understandable descriptions. For example, Jacovi and Goldberg (2020) deem it as "a *unicorn* which will likely never be found".

Fairness & robustness We also categorize methods that **test** the robustness and fairness of a model (here, a metric) as explainability techniques. This is because these tests produce explanations that will help certain audiences to understand a model's behavior better (Barredo Arrieta et al., 2020).

Here, robustness measures how well a model can address execution errors, erroneous and malicious inputs and unseen data (e.g., Li et al., 2023a). In contrast, Li et al. (2023a) define fairness as the goal that a model should not have biases that result in unfair treatment for certain groups of people.⁵

In the MT metrics literature, this overlap in terminology is apparent for techniques that check how robust metrics are to input perturbations. Here, some works frame these as explainability techniques (e.g., Sai et al., 2021; Karpinska et al., 2022), while others frame them as robustness tests (e.g., He et al., 2023; Chen and Eger, 2023); see §4.

Robustness could be measured coarse-grainedly with a single score, such as the minimal number of adversarial perturbations required to successfully attack a metric, or fine-grainedly, by using predefined perturbation templates (e.g., Sai et al., 2021) or attackers that will attack with perturbations of specific properties (e.g., Chen and Eger, 2023). While a single score can also explain whether metric behavior is robust, susceptibility scores to various properties allow to assess metrics in greater detail. The same is true for fairness (Sun et al., 2022).

Explanation level Explainability techniques can be distinguished into decision-understanding and model-understanding (e.g., Gehrmann et al., 2020; Holzinger et al., 2022). Decision-understanding methods are described as explaining the decision process for a spe-

^{5.} There are many related and partly conflicting definitions and terms in explainable AI research (e.g., Vilone and Longo, 2021) and the given definitions are not yet firmly established in the literature. For example, Sharma et al. (2020) define explainability, robustness and fairness as exclusive properties. The main focus of our work is to build a taxonomy of methods for explainable MT metrics and the chosen definitions allow us to reasonably relate existing work.

cific model output with respect to a specific input while model-understanding methods are described as explaining general properties of a model that steer its decisions. For example, a decision-understanding method could show that a metric assigned a score of 0.5, because word xyz was translated incorrectly. In contrast, a model-understanding method could show that a metric will always return a score of 1, given certain conditions. Often, decision-understanding is also referred to as local and model-understanding as global (e.g., Lipton, 2016; Guidotti et al., 2018; Doshi-Velez and Kim, 2017; Danilevsky et al., 2020).

Explanation type Further, we distinguish explanation types, i.e., the output format of the explanations (e.g., Wiegreffe and Marasovic, 2021). One example are natural language explanations that describe the model output or its internal decision process with free text. In the case of MT metrics, this could be a sentence like "The metric returned a score of 0.6 for the translation, as it correctly captures all details of the source sentence but has severe grammatical errors at positions [...]". There are many possible explanation types (e.g., Barredo Arrieta et al., 2020; Wiegreffe and Pinter, 2019), such as, feature importance explanations or counterfactuals. For our taxonomy, we select those that occur in our target papers (see §3). The definition of each explanation type is paired with the description of methods in §4.

Model Access Most taxonomies of explainability techniques consider the required level of model access (e.g., Barredo Arrieta et al., 2020; Linardatos et al., 2021; Madsen et al., 2022). Here, techniques that require no access (that can work with any black box model) are called *model-agnostic*. Techniques that require access to model parameters are called model-specific, as only specific model architectures satisfy the requirements of the method. Due to the prevalent role of transformer architectures, many modern evaluation metrics use embeddings and attention mechanisms and allow for gradient computations. This allows to apply many techniques that are specific to these architectures to such metrics. A special type of model-specific explanations are those that are given by a model (here a metric) itself. We call these metrics "explainable by design", as they are designed in a way that provides more details on their explanations or decision process. Examples for MT metrics in this category are unsupervised matching metrics like BERTScore (Zhang et al., 2020a) and MoverScore (Zhao et al., 2019), as they compute token-level similarity scores that can be used as explanations of the sentence-level score (Leiter, 2021; Fomicheva et al., 2021). Finally, there are also interpretable models which are easy to understand for humans such as Naive Bayes and decision trees (Freitas, 2014; Arya et al., 2019). We can normally obtain decision-understanding explanations of these models at the same time as predictions (for example, the corresponding path in the decision tree), while the models can also be considered explanations of themselves (for example, the trained decision tree itself). We do not use the dimension of interpretable models in our taxonomy (see $\S 3$) as none of the stateof-the-art metrics falls into this category. Model-agnostic techniques require least model access. Further, model-specific techniques, which use the gradient, embeddings or attention weights require more access. Finally, models that are explainable by design require access to the full model to generate explanations.⁶

Audiences Prior works in explainability point out that different audiences require different types of explanations (e.g., Barredo Arrieta et al., 2020; Sharma et al., 2020). For example, non-experts might have difficulties understanding explanations given in the domain language of experts. Barredo Arrieta et al. (2020) distinguish model users, affected users, developers, regulatory entities, and managers. Users of MT metrics are often experts in MT that want to evaluate or improve MT systems, i.e., MT developers. Another group of users are translation experts that want to compare MT systems and rate translations for usage in daily tasks (for example for post-editing). A third group of users might be nonexperts that want to use the models to check their own translations or machine generated translations. Affected users might be the ones that receive translations that were graded by a metric or generated by a model that was supervised or tested with the metric. For example, Fernandes et al. (2022a) employ MT metrics in the decoding process of MT models. We consider users of those MT models as affected users. Developers are the designers of MT metrics. Regulatory entities and managers have an interest in enforcing guidelines. We describe the relation of the audiences towards goals of explainable MT metrics in §2.3 and associate audiences with explanation types in §4.

2.3 Goals of Explainable MT Metrics

In this section, we discuss goals that require specific focus for explainable MT evaluation. We orient ourselves on common goals proposed by Lipton (2016), Barredo Arrieta et al. (2020) and Jacovi and Goldberg (2021), and identify four specific ones that match the literature we identify in §3 and use cases that might commonly occur in our field of research (see Figure 2). Note that goal 1 and 4 address metric internals, while goal 2 and 3 mostly consider explanations of metric outputs (and with this, also the quality of the input translations). We follow with a short description of each of them below.

• Goal 1: Diagnose and improve metrics. By explaining why a metric predicted a certain score for a machine translation, where humans would assign a different score, developers might understand its weaknesses (e.g., Kaster et al., 2021; Sai et al., 2021). This can enable architectural changes or the selection of different data sets, leading to metric improvement. Likewise, explaining the whole metric can unveil whether it follows desired general properties or might otherwise be led astray by carefully crafted adversarial inputs. This goal requires explanations to be faithful to some extent, such that developers can understand the actual faults of the explained metric. Plausibility on the other hand may be harmful and trick developers into believing that their metric is working, therefore, it should be evaluated separately (Jacovi and Goldberg, 2020). Goal 1 is especially important for the audience metric developers, as they need to understand the shortcomings to improve on them.

^{6.} Note that besides interpretable models, none of the access levels inherently leads to faithful explanations, i.e., explanations that correctly describe the internal processes of a model. Hence, this property needs to be considered separately (e.g., Jacovi and Goldberg, 2020).

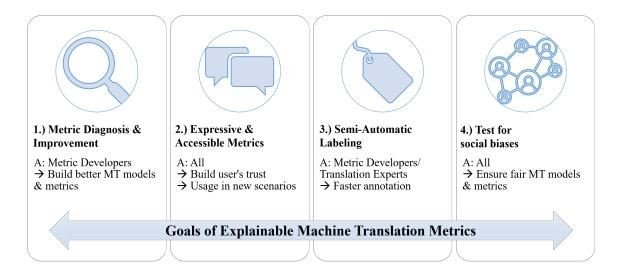


Figure 2: Goals of explainable MT evaluation. Each goal has audiences, which might be interested in its fulfillment; these are indicated with "A:". Further, each goal follows intentions, which are denoted with \rightarrow .

• Goal 2: Make metrics more expressive and accessible. A metric that assigns a score on a sentence-level is difficult to understand, especially for users who are not experienced with MT and MT metrics. If further information about a metric's output is provided, such as which words it considers incorrect, the metric may become more accessible and thus foster trust (which may lead to more widespread adoption of the metric). Exemplary works in this direction are Fomicheva et al. (2021) and Bao et al. (2023). Accessible metrics might also help with use cases like translation error correction in the downstream tasks of language learning (non-experts) or human translation services (translation experts) (e.g., Zouhar et al., 2023). In these latter two use cases, a high average explanation plausibility (to translation experts) and a strong metric performance are important. This is because, in cases where (1) the metric output is correct and (2) the explanation of the output is plausible to an expert, the explanation very likely correctly describes the shortcomings and strengths of the translation (on the level of an expert). Faithfulness is not necessary in this scenario, because the quality of the explanation in describing the translation already follows from (1) and (2). However, faithfulness is still desirable, as the internal decision process of a strong metric might support giving correct explanations (see §2.2). Goal 2 is important for the audience of metric users. These could, for example, be non-

^{7.} To foster trust, it might be sufficient, but unethical, if explanations of any metric (also weak ones) are plausible to its users (not necessarily to experts) (e.g., Jacovi and Goldberg, 2020; Jin et al., 2023). The problem is that users could be tricked to believe into the performance of weak metrics or adapt the mindset of wrong explanations that have believable arguments. Hence, benchmarks of metrics and explanations in their correlation to human expert quality scores and explanations are important. Generally, users should be informed that hallucinations, where an explanation is untrustworthy, might occur.

experts that want to understand specific metric outputs or developers of MT systems that want to understand if a metric is a good fit for their tasks (see Figure 1).

- Goal 3: Support Semi-Automatic labeling. Fine-grained (human) annotations like word-level translation error labels (e.g., Fomicheva et al., 2021) are especially difficult to obtain. Obtaining automatic explanations to aid human annotators could boost their efficiency tremendously (e.g., Desmond et al., 2021). To our best knowledge, none of the current works has applied explainers in these settings for metrics. Semi-automatic labeling could also help with post-editing of translations (e.g., Specia and Farzindar, 2010) to guide how sentences should be adapted. Goal 3 is important for metric developers that want to create such word-level translation error data sets and metric users who want to correct translations. The requirements for faithfulness and plausibility are the same as for goal 2.
- Goal 4: Checking for social biases. Learned metrics might be biased towards certain types of texts used during training (e.g., Sun et al., 2022). Biases could be detected by observing explanations where sensitive attributes (for example, gender, political or racial aspects) are flagged to be important (Lipton, 2016). For example, explanations could show that a metric considers male names more important for a translation than female names in the same scenario. Goal 4 can be important for all audiences. Affected users might be treated unfairly if biases occur in a metric. Metric users, metric developers, regulatory entities and managers might want to prevent this from happening to conform with given regulations. The requirements for faithfulness and plausibility are the same as for goal 1.

3 Literature Review & Selection

To build the taxonomy in §4, we survey literature which either explicitly state that they address the explainability of MT metrics or propose techniques that make MT metrics or their outputs clearer to understand by certain audiences (techniques that provide explanations). We restrict our search and taxonomy to works that consider neural network based MT metrics. We conducted an initial literature search by selecting 11 "seed papers". Then, we leveraged the API of Semantic Scholar⁸ to query new papers citing the work of the seed papers and papers citing those papers (citation tree at depth 2). This amounted to 383 papers. Next, we filtered the papers by keywords, leaving 177 papers. Then, we manually annotated whether their contents fit our definitions. Thereby, we identified 12 papers that consider the explainability of MT metrics. In later stages, we progressively added further work released after the initial search and related works that we identified from other sources. In total, we describe 37 papers, some of which are not shown in Figure 3 due to space constraints, but discussed throughout the chapter.

Following §2.1, we consider higher granularity scores (e.g., word-level) as explanations for lower granularity metrics (e.g., sentence-level), i.e., feature importance explanations. Due to the high number of existing word-level approaches, for this explanation type we only consider works that explicitly employ word-level scores to explain sentence-level scores.

^{8.} https://www.semanticscholar.org/

Likewise, following §2.1, metrics that report multiple quality aspects such as adequacy or fluency provide more explanatory value on why a translation is good or bad than metrics that return a single score. For the quality aspect explanation type, we make an exemplary selection of techniques derived from recent metrics that leverage generation probabilities (e.g., Thompson and Post, 2020; Yuan et al., 2021).

We also include a few non-MT works into our taxonomy, which show how some aspects that are currently not addressed by the MT related works might be tackled.

4 Taxonomy

Based on the background described in the previous sections and the literature search we conducted, we create a taxonomy of prior works that consider the explainability of MT metrics. This taxonomy is shown in Figure 3. The taxonomy contains five explanation types based on the selected papers' contents: quality aspects, feature importance, fine-grained errors, perturbation robustness and linguistic properties. We structure this section based on these explanation types. Figure 4 shows an example for each explanation type. For each type, we describe the techniques applied by the previous works and how they relate to each other. We begin with explanation types that explain specific samples and move to techniques that explain metric behavior in general.

Quality aspects (Row 1 in Figure 3) This category comprises works that present explanations of the metric output by producing separate scores for different aspects of the translation. Most methods that we list develop generation-based metrics that are explainable by design ("model specific" in Figure 3). This means, they do not use an external explainer that could be applied to other metrics. BARTScore (Yuan et al., 2021) uses the autoregressive generation model BART (Lewis et al., 2020) to predict the average word generation probability of a sentence $B = (b_1, ..., b_m)$, given a sentence $A = (a_1, ..., a_n)$:

$$BARTScore(A \longrightarrow B) = \sum_{t=1}^{m} \log p(b_t|b_{< t}, A, \theta)$$

This formula sums over the log-probability of token b_t being generated by BART with parameters θ given all previous tokens of B and all tokens of A. Depending on whether A is the ground truth sentence and B the hypothesis (or vice-versa), Yuan et al. (2021) state that different aspects of the translation are evaluated. For example, they associate the generation direction of A:source \longrightarrow B:hypothesis with the properties coherence and fluency. This idea of using the generation probabilities in multiple directions was first introduced in PRISM (Thompson and Post, 2020), but Yuan et al. (2021) formalized the connection of the directions to known quality aspects. DATScore (Kamal Eddine et al., 2023) extends BARTScore by using a multilingual model and further generation directions (additionally using the source sentence). The metric GPTScore (Fu et al., 2023) provides a suite of prompts for language models that emphasize specific aspects when requesting a translation or paraphrase. Then, similar to BARTScore, the generation probabilities are averaged over all tokens. For example, they use the prompt "Rewrite the following text to make it more grammatical and well-written: [reference or hypothesis] In other words," to generate

less information more information								
		post-hoc		intrinsic				
		black-box	gradient	attention weights	embeddings	model specific		
decision-understanding model-understanding	quality aspects	(Kaster et al., $2021)^E$			(Golovneva et al., 2023) ^N (Opitz and Frank, 2022) ^N	(Thompson and Post, 2020) (Yuan et al., 2021)		
						(Kamal Eddine et al., 2023) (Fu et al., 2023)		
	feature importance	(Leiter et al., 2022b) (Fomicheva et al., $2022)^E$			(Fernandes et al., $2022b$) ^E			
		(Eksi et al., 202		., $2022b)^E$., $2023b)^E$	(Leiter, 2021) ^E (Tao et al., 2022) ^E	(Kabir and Carpuat, 2021) ^{E} (Rubino et al., 2021) ^{E}		
		(Treviso et al., $2021)^E$		(Azadi et al., 2022) ^E	(Wang et al., 2022) ^E			
	fine-grained errors					(Lu et al., $2023a,b$) (Xu et al., $2023)^E$,		
	perturbation robustness	$\begin{array}{c} ({\rm Sai\ et\ al.},2022)^E \\ ({\rm Karpinska\ et\ al.},2022)^E \\ ({\rm He\ et\ al.},2023)^R \\ ({\rm Sun\ et\ al.},2022)^F \\ ({\rm Chen\ and\ Eger},2023)^R \\ & \dots \end{array}$						
nding	linguistic properties	(Kaster et al., $2021)^E$			(Opitz and Frank, 2022) $\!^{N}$			

Figure 3: Overview of papers addressing the explainability of machine translation evaluation. The graphic structure is adapted from a survey on post-hoc methods for explainable NLP by Madsen et al. (2022). The rows show the types of explanations returned by the respective methods. They are ordered from decision-understanding to model-understanding. Decision-understanding techniques explain specific outputs of a metric, while model-understanding techniques describe general properties. The columns show the required level of model access that each explainability technique needs. Fields, where boxes overlap are colored in a darker grey. Note that most work listed under feature importance was developed as part of the Eval4NLP21 (Fomicheva et al., 2021) and the WMT22 QE (Zerva et al., 2022) shared tasks. Indicates that a technique is not directly from the MT domain. Indicates that a technique was proposed to tackle robustness. Indicates that the technique was proposed to explore fairness aspects. In it is set when the papers' authors themselves perceived that their method tackles explainability.

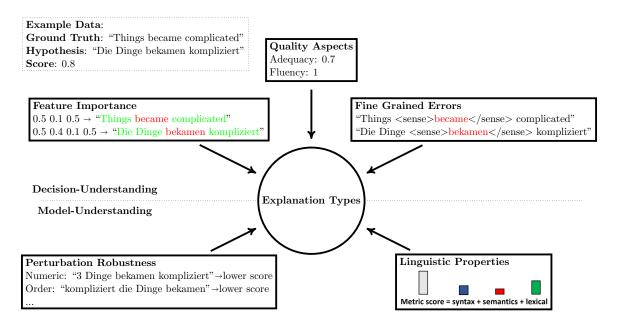


Figure 4: Explanation types shown in §3. For each type we provide a hypothetical example. For this we assume the exemplary translation that is shown in the top-left box. Here, the polysemic word "became" is translated with the wrong word sense "to receive" instead of "to get/to develop into". The correct translation is "wurden". The example for perturbation robustness, perturbs the hypothesis sentence.

a paraphrase whose probabilities they use for a fluency score. The example specifies reference/hypothesis to describe that the metric checks either the generation probability of the hypothesis given the reference, or vice-versa.

Another way to gather fine-grained scores is to apply suites of metrics (each of which considers different aspects), like ROSCOE (Golovneva et al., 2023), an embedding based metric suite, which has been proposed to grade step-by-step reasoning processes (column "embeddings" in Figure 3).

Besides adding explanatory value per se, quality aspect explanations have two more potential use cases for explainable metrics: (1) separate quality scores could be aggregated, to compute single, decomposable sentence-level scores and (2) scores could be aggregated over data sets to check which aspects a metric favors the most. For example, Kaster et al. (2021) and Opitz and Frank (2022) also assign quality aspect scores, but mostly use them for model understanding; see *linguistic properties* explanations for more details.

In the example presented in Figure 4, we report fluency and adequacy as quality aspects. We assign a fluency score of 1 on a scale from 0 to 1, as the translation is fluent and an adequacy of 0.7 as the translation of "became" is incorrect.

Explanation Type: Quality Aspects

Goals: Quality aspect approaches could be used for metric accessibility and semiautomatic labeling. The usage for metric diagnosis is limited, as the approaches are often based on models that are explainable by design and might not be faithful (the models generate their own explanations). The current approaches cannot be used to detect social biases.

Audiences: Quality aspects like *fluency* and *adequacy* follow simple definitions, such that these metrics could be used by non-expert and expert users.

Limitations: The generation directions might not fully match the quality aspects. Also, the usage of prompting leaves it to another black box setting whether the model picks up the desired properties or not. Lastly, the explanatory value of quality aspect approaches per se is rather small, as they only allow to reason, "the rated translation is good because of aspect x" and to guess about the model's reasoning. As none of the current works a specifically targets explainability, they do not consider faithfulness. Plausibility is automatically considered in standard evaluation schemes with human judgments.

a. Kaster et al. (2021) and Opitz and Frank (2022) are considered at a later point.

Feature importance (Row 2 in Figure 3) Feature importance techniques assign scores to all features in the input of a metric (here the input tokens) that express their importance to the output of the metric. Fomicheva et al. (2022) note that high feature importance scores should correspond to translation errors, as humans pay most attention to errors when rating a translation. They build on the idea that when humans evaluate translations, they often focus on the errors that they can identify on a word- or phrase-level (Freitag et al., 2021a). Then, Fomicheva et al. (2022) evaluate how well feature importance is correlated with human word-level error annotations, i.e., the plausibility of the explanations.

We note that, depending on the explainability method, these scores might be inverted, following the interpretation "errors are not important for a metric to achieve a high score". ¹⁰ Two shared tasks for the explainability of reference-free metrics have originated from the setting in Fomicheva et al. (2022) so far (Fomicheva et al., 2021; Zerva et al., 2022). As the respective papers already give an overview of the participating methods, we will only briefly describe the methods and set our focus to describe the model access they require. We describe the model access levels of Figure 3 from left to right. Approaches that work directly on black box models are explored in Fomicheva et al. (2022), Eksi et al. (2021) and Treviso et al. (2021). They leverage model agnostic explainers such as LIME (Ribeiro et al., 2016) and SHAP (Lundberg and Lee, 2017). These methods check how a metric's sentence-level

^{9.} Other names include relevance scores or attribution scores.

^{10.} Most gradient and attention based approaches return high scores for errors (e.g., Treviso et al., 2021; Rubino et al., 2021), for embedding-based approaches it depends on whether cosine-similarity or -distance is used (e.g., Leiter, 2021; Tao et al., 2022), for attribution based techniques using LIME (Ribeiro et al., 2016) or SHAP (Lundberg and Lee, 2017), low scores are returned for errors (e.g., as part of the baseline implementations in Eval4NLP21: https://github.com/eval4nlp/SharedTask2021/tree/main/baselines).

score changes when the input sentence is perturbed at selected positions. While the results correlate with the human annotations to some degree, techniques that use model access performed better in the shared tasks. Gradient based methods are explored by Fomicheva et al. (2022), Eksi et al. (2021), Treviso et al. (2021) and Rei et al. (2022a). These papers use methods like Integrated Gradients (Sundararajan et al., 2017) to determine the effect each input token has on the output. Attention values perform especially good for Treviso et al. (2021) and Rei et al. (2022b), leading to winning techniques for most language pairs in both shared tasks, i.e., producing the most plausible explanations. In specific, Treviso et al. (2021) succeed by scaling attention weights by the norm of value vectors and filtering for attention heads that have the highest scores in detecting errors. Rei et al. (2022b) build on their approach and (1) instead scale attention weights with the l2-norm of the gradient of value vectors and (2) designing an ensemble method for attention heads. In their final submission, they ensemble the best performing attention heads over all layers. Word-level contextualized embeddings are used by Leiter (2021), Tao et al. (2022) and Azadi et al. (2022). Specifically, they leverage the word-level embedding distances that are inherently computed in token-matching metrics (see §2.1) and use them as importance scores. For model-specific works, Rubino et al. (2021) jointly fine-tune their metrics on the word-level and sentence-level using synthetic data, to directly output the computed word-level scores. 11 Kabir and Carpuat (2021) use LIME with Transquest (Ranasinghe et al., 2020b) and merge the word-level importance scores with additional word-level scores obtained from a pure word-level model. After the shared tasks, Fernandes et al. (2022b) enhance explainability techniques (in case of MT they use a gradient technique) by adding learnable parameters and employing a student teacher mechanism to improve the correlation to human word-level scores. Rei et al. (2023b) extend the work of Rei et al. (2022b) by using reference-based metrics and importance scores of the references. They construct a data set from the WMT21 MQM annotations (Freitag et al., 2021b) by assuming that feature attribution scores link to annotated error spans. Evaluations on this data set show that the winning explainability techniques of the shared task perform best and that references can improve the plausibility. Notably, they also show that explanations can help to detect critical errors in translations. Based on this, they employ the explanations for metric diagnosis, to test whether their metrics are more prone to ignoring certain types of critical errors. In their limitations, they note that the explainability techniques they use have shown to be faithful in some scenarios, but also note that they did not specifically test whether they are faithful for their architecture. Finally, we note that many more metrics can provide feature-importance like explanations by design. Similar to the base metrics used by Leiter (2021), Tao et al. (2022) and Azadi et al. (2022), most unsupervised matching metrics could be used to determine importance scores based on word- or embedding-similarities. Further, the perword generation probabilities in text generation metrics like PRISM or BARTScore can also be interpreted as feature importance (they can also be interpreted as the confidence of the generation models; Fomicheva et al. 2020).

In the example presented in Figure 4, high feature importance scores are assigned to words that were translated correctly, i.e., "Things/complicated" and lower scores indicate words that are wrong.

^{11.} Rubino et al. (2021) won the constrained track of Eval4NLP21, which did not allow for word-level finetuning.

Leiter et al. (2022b) take a different approach on using feature importance techniques for the goal of metric improvement. Instead of using the feature importance scores in a task that might involve human explainees, the authors aggregate and directly integrate the feature importance scores into metric scores. This follows the intuition that the explanations carry additional information that can be beneficial to the sentence-level correlation of a metric with human judgments.

Explanation Type: Feature Importance

Goals: The discussed feature importance approaches are tested for plausibility, so strong approaches could be used for metric accessibility/improvement and semi-automatic labeling. The usage for metric diagnosis is currently limited, as only samples are explained, and approaches have not been tested for faithfulness. The current approaches have not been used to detect social biases.

Audiences: The relation of low/high scores and translation errors is intuitive, such that these techniques could be used by non-expert and expert users. Metric developers could use the methods to create new data sets (by supporting the fine-grained human annotation of errors) or to directly incorporate them into metrics (Leiter et al., 2022b).

Limitations: For all approaches, it is not specifically tested whether the explanations are faithful.^a Notably, Rei et al. (2023b) consider that faithfulness is probably given in their case but note the missing tests as limitation. Second, certain translation errors cannot be easily captured by highlighting specific words. For example, the word-level scores cannot represent cases where the MT fails to explicitly express a grammatical feature that is omitted in the source language but is required to be explicit in the target language (for example, the use of articles when translating from Russian into German). Third, the explanation type does not provide correspondence between highlighted error words in the source and target language.

a. In different possible aspects (Jacovi and Goldberg, 2020)

Fine-grained errors (Row 3 in Figure 3) Some recent works detect errors on a word-level and leverage their severity, number and type to compute a sentence-level score (Lu et al., 2023a,b; Bao et al., 2023; Xu et al., 2023; Fernandes et al., 2023; Kocmi and Federmann, 2023a). This follows the ideas of the MQM annotation scheme (Lommel et al., 2014; Freitag et al., 2021a) in which human translation experts evaluate translations in a similar manner. Freitag et al. (2021a) have shown that this annotation scheme improves over previous annotation methods such as direct assessments (Graham et al., 2015). While the main goal of these works is to provide sentence-level scores, they are also explainable-by-design and the generated error-labels carry explanatory value (model-specific in Figure 3). In specific, BARTScore++ (Lu et al., 2023a) distinguishes explicit errors that are easy to detect and implicit errors. They detect the explicit errors based on BART generation probabilities. Then they generate a sentence-level score based on an additional improved hypothesis sentence in multiple BARTScore calculations. Lu et al. (2023b) also combine fine-grained errors into a score. They first request ChatGPT to generate explanations based on MQM

annotations (erroneous words, error type and error majority). In a second step, they ask a model to calculate a score from these. This is a form of chain-of-thought prompting (Wei et al., 2022), a prompting technique where a language model is instructed to first generate an explanation/reasoning before returning a result. Lu et al. (2023b) find that their approach is competitive to other state-of-the-art metrics, especially with newer versions of ChatGPT. Xu et al. (2023) fine-tune InstructScore, a LLaMA model (Touvron et al., 2023) that generates a text containing error majority, error spans, error types (MQM) and an explanation for every error in an input sentence. The generated texts are similar to Lu et al. (2023b) but add more details on each error. Similarly, Xu et al. (2023) construct a score from the count and severity of errors. They obtain synthetic training data from GPT4 (OpenAI, 2023b), analyze failure modes of InstructScore during training and later optimize the metric on data sets with real machine translation outputs and annotated ground truth scores. Their model shows state-of-the-art results for reference-free sentence-level evaluations. Further, the detailed error annotations can be used as fine-grained explanations. Contrary to Instructscore, instead of fine-tuning, Fernandes et al. (2023) propose AutoMQM a prompting technique that leverages few-shot learning (Brown et al., 2020) and chain-ofthought prompting to generate MQM error annotations. They use it to prompt PALM 2 (Anil et al., 2023) and achieve competitive results for system- and sentence-level evaluation. In a similar way, Kocmi and Federmann (2023a) design the GEMBA-MQM prompting technique and prompt GPT4 in a few-shot and chain-of-thought setting to produce MQM annotations. A main distinction is that AutoMQM dynamically selects few-shot examples from pools of example translations and ratings based on the input. In contrast, GEMBA-MQM uses only a few, pre-selected examples and is therefore easier to apply to further language pairs. Both, AutoMQM and GEMBA-MQM calculate their final scores based on the detected errors with MQM heuristics (Freitag et al., 2021a).

The WMT 2023 shared task on quality estimation (Blain et al., 2023) also includes a new sub-track where the submitted metrics should detect fine-grained errors and their severity on MQM data, to facilitate the development of more explainable metrics. The participants explore two main directions: (1) detection with GPT4 (Rei et al., 2023a)¹² and (2) fine-tuning models for error span detection, either based on word-level supervision (Geng et al., 2023; Li et al., 2023b) or with multi-task objectives (Rei et al., 2023a). Notably the two winning submissions from Geng et al. (2023) and Rei et al. (2023a) are ensemble approaches, where Rei et al. (2023a) also use pseudo-references from Deepl and Google Translate (if their quality is better than a threshold, as measured by another metric) (Blain et al., 2023). Similarly, but not related to the shared task, Bao et al. (2023) fine-tune a seq2seq model to predict addition and omission errors on a word-level.

In the example presented in Figure 4, a tag "sense" flags the wrong word sense of "became". Notably, all *fine-grained error* approaches we describe are very recent, which is potentially caused by the adaptation of MQM in the WMT metrics shared tasks and the recent successes of LLMs.

^{12.} Another participating team KUNMT did not submit a paper.

Explanation Type: Fine-grained errors

Goals: These fine-grained error approaches can be used for increased accessibility and semi-supervised labeling, as the methods model plausible explanations (some of them by testing the alignment of scores aggregated from explanations with human MQM scores). The usage for metric diagnosis is limited, as only samples are explained, and explanations have not been tested for faithfulness. The current approaches cannot be used to detect social biases.

Audiences: Flagged translation errors are simple to understand, such that these techniques could be used by non-expert and expert users. Metric developers might use them to create new data sets to train new metrics.

Limitations: The current approaches (besides Xu et al. 2023) do not have the direct goal to provide explanations that make the sentence-level scores more descriptive. Instead, they aim to build sentence-level metrics from LLM outputs. As such, there might be open opportunities in leveraging the explanations provided by these models to explain to a human explainee. Another limitation are missing evaluations of faithfulness.

Perturbation robustness (Row 4 in Figure 3) The methods described up to now addressed decision-understanding techniques (Gehrmann et al., 2020). This paragraph and the next describe model-understanding techniques (we describe these terms in §2.2). Many recent works evaluate the robustness of MT metrics (Sai et al., 2021; Karpinska et al., 2022; He et al., 2023; Sun et al., 2022; Chen and Eger, 2023; Vu et al., 2022). Robustness evaluation qualifies as model-understanding, as it usually infers properties that describe a model (see §2.2). All works in this category are structured into "black box" in Figure 3.

Sai et al. (2021) propose perturbation checklists, following Ribeiro et al. (2020), that evaluate how susceptible metrics are towards predefined types of perturbations as evaluation criterion. This allows developers to check whether all invariances that are required for a specific task are fulfilled. In particular, they compare the change in the metric's score with the change in score a human would assign after the perturbation. These templates encompass dropping or adding of context as well as negations. They show that perturbation checklists allow to pick metrics that are strong with respect to specific properties. For example, their experiments indicate MoverScore (Zhao et al., 2019) would capture fluency better than BERTScore (Zhang et al., 2020a) due to its ability to cope with the jumbling of words. The checklists allow for more fine-grained assessment of automatic evaluation metrics, which exposes their limitations and supports the design of better metrics. Chen and Eger (2023) create a similar, but fully automatic variant of this evaluation. They design several perturbation types (framed as adversarial attacks) such as addition, omission and negation. Then they measure whether a tested metric prefers a meaning preserving, but lexically dissimilar paraphrase of a source/reference sentence over a minimally attacked but lexically similar version of the source/reference sentence. This means they check whether the metric score of the attacked example is successfully lower than the metric score of a paraphrase. One of their findings is that standard metrics often have problems in detecting wrong names or numbers in translations. Karpinska et al. (2022) create DEMETR, a data set of machine translations that were perturbed using several perturbation types. They propose to test a metric's preference between these perturbations and the original translation. Their task is easier for a metric to compute than Chen and Eger (2023), as the preference is checked directly between attacked and non-attacked version, while Chen and Eger (2023) use a dissimilar paraphrase instead of the non-attacked version. Also, they define more perturbation types than Chen and Eger (2023), but require manual annotation for some of them. He et al. (2023) also compare the original translation with certain perturbation types. They differ from the other two papers in terms of domains they are applying their method to and in the perturbation types that they propose. Vu et al. (2022) use character-level adversarial attacks to evaluate the robustness of several BERTScore variants.

The WMT21 (Freitag et al., 2021b), WMT22 (Freitag et al., 2022) and WMT23 (Freitag et al., 2023) metrics shared tasks introduce a similar setting for robustness tests. In WMT21, the organizers provided the participants with a challenge set composed of translations that were perturbed in a specific way, to test whether metrics reduce their score as expected when presented with respective phenomena. In WMT22 and WMT23, participants of a challenge set subtask (Alves et al., 2022; Avramidis and Macketanz, 2022; Chen et al., 2022; Amrhein et al., 2022; Lo et al., 2023; Amrhein et al., 2023; Avramidis et al., 2023) designed data sets posing challenges in a similar manner. In the example presented in Figure 4, we show tests like those performed by techniques of this category. Here, a model-understanding explanation could be that the metric generally assigns lower scores when input sentences are subjected to numeric or word order perturbations.

The work by Guerreiro et al. (2023) is also related to these approaches. One of their contributions is an expert annotated data set of machine translation hallucinations. They use this data set to test how well selected metrics can identify each hallucination type. Further, they give the recommendation to simply use the sequence log-probability for hallucination detection. While the previous techniques describe the susceptibility of metrics towards various perturbation types, Sun et al. (2022) describe methods to analyze the metrics' social biases. They also base their evaluation on perturbed input sentences; however, they evaluate whether a metric grades two versions of a sentence that contain opposite social stereotypes the same with respect to a neutral reference sentence (that does not contain stereotypes). They find that generation-based metrics show the least biases.

Explanation Type: Perturbation Robustness

Goals: The presented *perturbation robustness* approaches give detailed insights into metric weaknesses. Therefore, they are most suited to be used for metric diagnosis and improvement.

Audiences: Metric developers can use these methods for diagnosis. They can also be used by metric users to check if a metric fits their use case. Regulatory entities might test if metrics fulfill their guidelines, e.g., exhibit no social biases. Lastly, affected users might gather evidence when treated unfairly.

Limitations: A drawback of the perturbation-based approaches is that they require predefined error types. Therefore, errors lacking a definition in the evaluation scheme that would fool the machine translation metrics could be missed. These approaches are faithful to some degree, namely in the domains they have been evaluated in. For small perturbation sets it could be questionable if the model generally behaves as predicted. Therefore we would suggest evaluating each property on a large, general data sample. Still, it could be advisable to employ faithfulness tests, if possible, to achieve guarantees.

Linguistic properties (Row 5 in Figure 3) Here, we summarize model-understanding techniques that directly summarize various linguistic properties a metric fulfills. So far, the only method that falls into this category for MT is Kaster et al. (2021) (see linguistic properties/black box in Figure 3). They propose a model-understanding technique that decomposes the score of sentence-level BERT-based metrics into linguistic factors. In particular, they explore the degree to which metrics consider the properties syntax, semantics, morphology and lexical overlap. To do so, they measure these properties in a given data set and learn regressors that explain how much each distinct property contributes to the original metric's score. In their experiments, they show that each metric captures semantic similarity and lexical overlap to some degree. Syntactic and morphological similarity are either captured to a smaller extent or are even negatively correlated with the metric score. Especially, MoverScore (Zhao et al., 2019) and BERTScore (Zhang et al., 2020a) have a comparatively high coefficient for the lexical score.

The example in Figure 4 shows that these techniques can give explanations that highlight which properties a metric generally focuses on. In the specific example, the metric puts a high focus on lexical properties (green bar) and a low focus on semantics (red bar).

Note that the explanation of linguistic properties is close to the decision-understanding of quality aspects. If these are collected over many samples and a regression is performed, similar explanations might be achieved. A related approach used for another NLP task is by Opitz and Frank (2022), who retrain sentence embeddings to decompose into subcomponents that match the aspects of abstract meaning representation, a format to represent the meaning of sentences. This allows them to attribute parts of the score to different aspects of a sentence. They evaluate their approach on the model-understanding level. When this would be applied to MT, it would also count towards this explanation type.

We also list Kaster et al. (2021) and Opitz and Frank (2022) with quality aspect explanations, as the metrics that measure the linguistic factors can also be computed on a sentence-level.

Explanation Type: Linguistic Properties

Goals: The discussed *linguistic properties* approaches evaluate general metric properties and can be used for metric debugging. As they generate sentence/metric-level property scores, the techniques are not usable for word-level semi-automatic labeling. When used on a sentence-level, the techniques can aid the goal of making metrics more accessible. While not employed here, the techniques might be usable to detect social biases by introducing a set of bias detection scores from which to learn the regressors.

Audiences: The linguistic properties can be easily explained to non-experts, however metric selection should not solely be performed based on linguistic properties and is advised to be handled by domain experts for MT and MT metrics. The methods are especially useful to debug metrics, i.e., for metric developers.

Limitations: The approach by Kaster et al. (2021) could not explain reference-free metrics well, so plausibly requires alternate explanatory variables. The search for regressors may be inspired by quality aspect approaches (described earlier this section) where not a global metric score is reported but several scores (such as coherence, fluency, etc.). These could then compose a global MT score. Further, some of the "property metrics" could be considered black box variables themselves and future work might replace them by more transparent factors. One might also explore the collinearity of the different regressors. For Kaster et al. (2021), faithfulness is likely given to some degree, around the samples that was trained on. Still, it could be advisable to employ faithfulness tests, if possible, to achieve guarantees.

5 Future Work

In this section, we describe future research directions for explainable MT metrics. Specifically, we (1) consider directions for explanation types that have been used in the papers described in our taxonomy, (2) describe potential explanation types from other domains, (3) point out needs for future evaluations and concepts and (4) urge for an explanation of domain boundaries.

Exploring present explanation types — Based on our taxonomy (see Figure 3), we identify unexplored areas of explainable MT evaluation (empty table cells). We find that only feature importance techniques are thoroughly explored on all levels of model access. The other methods mostly explain in black box settings or are based on metrics that are explainable by design. We suppose that gradients, attention weights, and embeddings have, so far, mostly been applied in the field of feature importance, as there is often already a one-to-one relationship between their values and input features. Also, due to the recent shared tasks, feature importance has likely received the most attention.

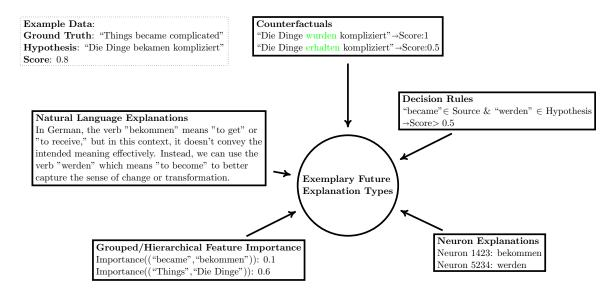


Figure 5: Exemplary future explanation types for MT metrics. For each type we provide a hypothetical example. For this we assume the exemplary translation that is shown in the top-left box. Here, the polysemic word "became" is translated with the wrong word sense "to receive" instead of "to get/to develop into". The correct translation is "wurden".

Future work could consider enhancing quality aspect explanations — Row 1 in Figure 3 — by incorporating more model access. For example, a separate fluency score might be realizable by employing measurements on target side embeddings in unsupervised matching metrics. Current model-understanding techniques for MT metrics — Row 4-5 in Figure 3 — are mostly applied in a black box manner. For these, using more model access might also provide further insights. For example, analyses of the contextualized embedding space and how it affects a metric score could explain the metric on a more general level. Many works consider the probing of transformer-based architectures (e.g., Tenney et al., 2019; Liu et al., 2019; Sajjad et al., 2022b) and it would be interesting to see if their results can inform the metric development.

Also, current perturbation robustness techniques often use manually defined perturbation strategies. It would be interesting to use adversarial attacks instead that automatically infer these strategies.

Exploring other explanation types — Besides the works in our taxonomy, other fields of NLP and explainable AI in general have proposed further explanation types, e.g., counterfactuals, natural language explanations and rule extraction (e.g., Madsen et al., 2022). We illustrate these options with an example in Figure 5. We already introduced counterfactuals in §2.2, stating their role in evaluations of robustness (as adversarial attacks) and fairness. It remains to explore if single sentence explanations also carry explanatory value. In the examples for counterfactuals in Figure 5, the original word "bekommen" is switched with the words "wurden" (to get) resp. "erhalten" (to receive) in two counterfactuals. Based

on the scores achieved by these counterfactuals, a user could infer metric weaknesses. One technique to generate counterfactuals is for example described by Wu et al. (2021).

Decision rule explanations describe rules which a model follows when computing its output (Ribeiro et al., 2018). Often, these techniques were designed to explain classification models and are based on perturbations that change the originally predicted class (Ribeiro et al., 2018). For metrics, the scores could be discretized beforehand. An example from other NLP domains are Anchors (Ribeiro et al., 2018). In our example (see Figure 5), the rule describes that if "became" is present in the source and "wurden" is present in the translation, the metric will assign a score higher than 0.5. Obviously in other contexts, such a rule would fail.

Another type of explanations are hierarchical feature importance explanations, which will assign importance scores to groups of input tokens in single (Chen et al., 2020) or paired input sentences (Chen et al., 2021). In the given hypothetical example (see Figure 5), the groups of became/bekommen and Things/Die Dinge were formed and get assigned separate importance scores. A related approach was tested in the SemEval-2015 and -2016 shared tasks on semantic similarity, where the task was to assign labels that capture the similarity between token groups from two sentences (Agirre et al., 2015, 2016).

Natural language explanations are explanations in free text form (e.g., Wiegreffe and Marasovic, 2021). This is an explainability type where the generative abilities of recent large language models (LLM), like ChatGPT and GPT4, can be leveraged. The works by Fu et al. (2023), Lu et al. (2023b), Kocmi and Federmann (2023b), Kocmi and Federmann (2023a), Fernandes et al. (2023) and Xu et al. (2023) already explore the use of LLMs as metrics and extract the metric scores from LLM outputs (or generation probabilities) that contain (or could easily be extended to provide) natural language descriptions of why a certain score is assigned. In our taxonomy, we grouped them under fine-grained error explanations, as this is their main goal. ¹³ In these works, the explanations are mostly used as a byproduct, while a thorough evaluation of the explanation quality and further use cases remains for future work.

The example in Figure 5 was generated with the help of ChatGPT, which shows that such an approach might yield plausible explanations. An example from other NLP domains is Rajani et al. (2019), who generate explanations for commonsense reasoning. In NLG in general, many other approaches for LLM-based metrics have been constructed since the release of ChatGPT. These could potentially be extended to MT metrics and explainability (e.g., Chiang and Lee, 2023; Wang et al., 2023; Ji et al., 2023; Chen et al., 2023; Liu et al., 2023). As for example Kocmi and Federmann (2023a) point out, it it dangerous for academia to rely on proprietary models, especially for evaluation purposes. This includes the following issues: Metrics based on proprietary LLMs (1) could be influenced by the LLM providers, (2) could change or become unavailable at any time, (3) could carry more

^{13.} We again note that these techniques will not necessarily describe a metric's internal workings, but might be helpful due to providing plausible explanations, see §2.2.

^{14.} We used ChatGPT in June 2023 with following prompts and asked to rephrase the output once: Ground Truth: "Things got complicate"
Hypothesis: "Die Dinge bekamen kompliziert"

Is this translation of the ground truth correct? Why or why not?

unexpected biases due to unknown training data and (4) could be contaminated in their evaluation by being trained on common test sets.

Recent works, describe prompting strategies like chain-of-thought (Wei et al., 2022) and tree-of-thought (Yao et al., 2023) where language models show performance improvements if they are giving explanations of their output. While some of the works that are described in our taxonomy already employ such techniques to improve metrics a systematic exploration of the effect on metric scores, or whether these techniques can provide reasonable explanations (that are at least plausible), remains. A first work that considers this systematic exploration is the EVAL4NLP 2023 shared task (Leiter et al., 2023) where participants should improve metrics scores only by prompting. Their results on a small scale experiment indicate that the participants' generated natural language explanations are not helpful to humans, in most cases.

Neuron Explanations are another potential use case of LLMs to separately explain each Neuron in the underlying networks. Bills et al. (2023) recently showed that GPT4 can (to some extent) summarize highlighted neuron activation in textual input of GPT2 to the same extent humans can. This allows to successfully simulate the behavior and effects of some neurons. Interestingly, they also find error related neurons, like a "post-typo-neuron". For MT metrics, this would allow to determine the role certain neurons play to determine scores when specific features like "became is used" are present in the metric input. At the moment, the success of neuron explanation methods is still limited (Bills et al., 2023).

Interactive Explanations: Due to their context size, instruction fine-tuning and emergent abilities of recent LLMs allow to interactively ask questions and adapt based on the answers (e.g., OpenAI, 2023a). Jacovi et al. (2023) state that interactivity is a key point of successfully communicating the explained subject to an explainee. LLM-based explanations (like natural language/neuron explanations ...) might achieve this. For example, a user could ask for more detailed information for a mistranslation that was noted in a first explanation.

New approaches could further consider displaying multiple explanation types together, like Xu et al. (2023) who present fine-grained error annotations with natural language explanations.

Future evaluation and concepts — Current work scarcely performs human evaluation of explanations. This is partly because the focus is often not on the explanations but other aspects, like the sentence-level scores. One form of human evaluation (for plausibility) is often to use pre-computed human explanations and check the correlation to them (e.g., Zerva et al., 2022). Current works on MT metrics do, however, not evaluate whether the explanations are actually helpful to explain the concepts they describe to their audience. This means, whether the explanations manage to help the explainees to adapt their own theory of mind to be a coherent abstraction of the real problem (Jacovi et al., 2023). Hence, we encourage future work to address this, e.g., by considering simulatability (Hase and Bansal, 2020). Human evaluation may also be performed in downstream tasks, by checking performance with and without explanations. Regarding plausibility, it could also be interesting to evaluate whether plausible explanations of incorrect metric scores can actually deceive non-experts or even translation experts, as warned by Jacovi and Goldberg (2021) and Jin et al. (2023) (for general explainability use cases).

As noted throughout the paper, the degree of faithfulness an explanation has to the metric's internal decision process is an important property (Jacovi and Goldberg, 2020), especially for metric debugging and bias detection. Current works on decision-understanding of MT metrics, however, mostly dismiss faithfulness. Future work might consider the evaluation of metric faithfulness, to enable these use-cases. We note that this evaluation will be complex, due to faithfulness being multi-faceted (Jacovi and Goldberg, 2020). For example, lower-granularity scores can faithfully explain sentence-level scores that are aggregated from them, however this does not explain how the actual black box component produced the lower-granularity scores. Further, there are evaluation pitfalls that exist in faithfulness evaluation (Ju et al., 2022), ruling out common methods like area under the perturbation curve scores (AOPC). Therefore, future work should first consider what constitutes faithful explanations in terms of metrics and design evaluation approaches.

Further, we note that current works mostly consider explaining sentence-level scores. Future work, might also consider other metric granularity types more, such as word-level and document-level metrics. Additionally, future work could explore the influence of language resource availability on the explanations (although it may largely depend on metric quality) and whether some explainable metric setups are not applicable in low-resource settings.

Exploring domain boundaries — Future work might also consider under-explored use cases of explainability for MT metrics. Currently, only one work considers the social biases of MT metrics (Sun et al., 2022) and none considers the usage of explainability for semi-automatic labeling of training data. Besides examining just the metrics, future work could also inspect the relation of explainable MT metrics, especially plausible-only explanations, to explainable MT (e.g., Stahlberg et al., 2018), as explanations of both will probably be similar. Lastly, future work could explore providing similar taxonomies as ours that are comprising the whole field of explainable natural language generation metrics.

6 Related Work

A large number of conceptual works and surveys have been conducted in the area of explainability (e.g., Lipton, 2016; Biran and Cotton, 2017; Adadi and Berrada, 2018; Doshi-Velez and Kim, 2017; Došilović et al., 2018; Guidotti et al., 2018; Arya et al., 2019; Carvalho et al., 2019; Gilpin et al., 2018; Miller, 2019; Barredo Arrieta et al., 2020; Bodria et al., 2023; Linardatos et al., 2021).

There are few surveys that touch upon the need for explainable NLG (here MT), thereby motivating our work. In their survey of NLG metrics, Celikyilmaz et al. (2020) see the need for explainable evaluation metrics to spot system quality issues and to achieve higher trust in the evaluation of NLG systems. They consider that such quality issues might be unintended biases and factual inconsistencies. Sai et al. (2022) instead propose that explainable NLG metrics should focus on providing more information than just a single score (such as fluency or adequacy). Gehrmann et al. (2023) also notice the need for interpreting NLG metrics and give a brief overview of selected related approaches. The main contribution of their work is an overview of common NLG metric shortcomings and best practices to prevent them. Our focus on concepts for explainable MT metrics is a different one and our taxonomy of approaches is much more extensive.

General surveys on explainable NLP are related to our work, as they highlight how explainability techniques have been used in NLP and might further guide the development of future approaches for explainable MT metrics (e.g., Vijayakumar, 2023; Sajjad et al., 2022a; Gurrapu et al., 2023; Lertvittayakumjorn and Toni, 2021; Saha et al., 2022; Sun et al., 2021; Zini and Awad, 2022; Qian et al., 2021; Madsen et al., 2022). Besides these works, there are also surveys of robustness (e.g., Goyal et al., 2023) and fairness (e.g., Blodgett et al., 2020), which are related, as discussed in §2.2.

The taxonomy graphic in Figure 3 was adapted from the survey of post-hoc explainability methods in NLP by Madsen et al. (2022). In specific, we follow their approach to display model access on the x-axis and explanation types on the y-axis. Further, we have customized their TIKZ code. We specifically focus on the explainability of MT metrics; therefore, our taxonomy is completely different content-wise. Our definitions of explainability, its goals and audiences are in some parts adapted from the survey of Barredo Arrieta et al. (2020) (see §2.2). Our work is different from previous surveys, as we set our focus on the explainability of MT metrics.

7 Conclusion

In this work, we discuss audiences, goals and properties for explainable machine translation metrics, a nascent field that may help further overcome the dominance of classical lowquality evaluation metrics. We also survey and categorize recent approaches on explainable MT metrics into a taxonomy, highlighting their results and limitations. Currently, two dominant approaches to explainability for MT metrics are (1) feature importance explanations that highlight erroneous words in source and hypothesis to explain sentence-level scores and (2) perturbation robustness approaches that check a metric's robustness to manually devised types of input perturbations. We also identify a current trend towards (3) fine-grained error explanations likely caused by the recent improvements of LLMs like ChatGPT and by the adaptation of MQM annotations in the WMT metrics shared tasks. A major weakness of the current realization of (1) is that error highlights do not consider the correspondence between words in source and target. Further, a weakness of (2) is that perturbation types have to be manually defined, an issue that might be tackled by using more general approaches of adversarial attacks in the future (we discuss this issue in more detail in an earlier version of this paper; Leiter et al., 2022a). Generally, most current evaluations of explainability approaches for MT metrics do not consider the faithfulness of explanations, limiting their use in metric debugging and high-risk scenarios. We also present a vision of future approaches to explainable evaluation metrics, which should help fix the problems of the above paradigms and provide guidance to explore unexplored areas. Here, we also urge future work to consider the desiderata and implications of faithfulness for explainable MT metrics.

Our broader vision is that explainability is now a 'desirable but optional' feature, but we argue that in the future it will become essential, even compulsory, especially for evaluation metrics as a highly sensitive task assessing the quality (and veracity) of translated information content. Explainability builds transparency and trust for users, eases bug-fixing and shortens improvement cycles for metric designers and will be required by law/regulations for AI systems to be applied to large-scale, high-stake domains. In this context, we hope

our work will catalyze efforts on the topic of explainable evaluation metrics for machine translation.

Acknowledgments and Disclosure of Funding

Since November 2022 Christoph Leiter is financed by the BMBF project "Metrics4NLG". Piyawat Lertvittayakumjorn had been financially supported by Anandamahidol Foundation, Thailand, from 2015-2021. He mainly contributed to this work only until September 2022 while affiliated with Imperial College London (before joining Google as a research scientist after that). Marina Fomicheva mainly contributed to this work until April 2022. Wei Zhao was supported by the Klaus Tschira Foundation and Young Marsilius Fellowship, Heidelberg, until December 2023. Yang Gao mainly contributed to this work before he joined Google Research in December 2021. Steffen Eger is financed by DFG Heisenberg grant EG 375/5–1 and by the BMBF propject "Metrics4NLG".

References

Amina Adadi and Mohammed Berrada. Peeking inside the black-box: A survey on explainable artificial intelligence (xai). *IEEE Access*, 6:52138–52160, 2018. doi: 10.1109/ACCESS.2018.2870052.

Eneko Agirre, Carmen Banea, Claire Cardie, Daniel Cer, Mona Diab, Aitor Gonzalez-Agirre, Weiwei Guo, Inigo Lopez-Gazpio, Montse Maritxalar, Rada Mihalcea, German Rigau, Larraitz Uria, and Janyce Wiebe. SemEval-2015 task 2: Semantic textual similarity, English, Spanish and pilot on interpretability. In *Proceedings of the 9th International Workshop on Semantic Evaluation (SemEval 2015)*, pages 252–263, Denver, Colorado, jun 2015. Association for Computational Linguistics. doi: 10.18653/v1/S15-2045. URL https://aclanthology.org/S15-2045.

Eneko Agirre, Aitor Gonzalez-Agirre, Iñigo Lopez-Gazpio, Montse Maritxalar, German Rigau, and Larraitz Uria. SemEval-2016 task 2: Interpretable semantic textual similarity. In *Proceedings of the 10th International Workshop on Semantic Evaluation (SemEval-2016)*, pages 512–524, San Diego, California, jun 2016. Association for Computational Linguistics. doi: 10.18653/v1/S16-1082. URL https://aclanthology.org/S16-1082.

Duarte Alves, Ricardo Rei, Ana C Farinha, José G. C. de Souza, and André F. T. Martins. Robust MT evaluation with sentence-level multilingual augmentation. In *Proceedings of the Seventh Conference on Machine Translation (WMT)*, pages 469–478, Abu Dhabi, United Arab Emirates (Hybrid), December 2022. Association for Computational Linguistics. URL https://aclanthology.org/2022.wmt-1.43.

Chantal Amrhein, Nikita Moghe, and Liane Guillou. ACES: Translation accuracy challenge sets for evaluating machine translation metrics. In *Proceedings of the Seventh Conference on Machine Translation (WMT)*, pages 479–513, Abu Dhabi, United Arab Emirates (Hybrid), December 2022. Association for Computational Linguistics. URL https://aclanthology.org/2022.wmt-1.44.

Chantal Amrhein, Nikita Moghe, and Liane Guillou. ACES: Translation accuracy challenge sets at WMT 2023. In Philipp Koehn, Barry Haddow, Tom Kocmi, and Christof Monz, editors, *Proceedings of the Eighth Conference on Machine Translation*, pages 695–712, Singapore, December 2023. Association for Computational Linguistics. doi: 10.18653/v1/2023.wmt-1.57. URL https://aclanthology.org/2023.wmt-1.57.

Rohan Anil, Andrew M. Dai, Orhan Firat, Melvin Johnson, Dmitry Lepikhin, Alexandre Tachard Passos, Siamak Shakeri, Emanuel Taropa, Paige Bailey, Z. Chen, Eric Chu, J. Clark, Laurent El Shafey, Yanping Huang, Kathleen S. Meier-Hellstern, Gaurav Mishra, Erica Moreira, Mark Omernick, Kevin Robinson, Sebastian Ruder, Yi Tay, Kefan Xiao, Yuanzhong Xu, Yujing Zhang, Gustavo Hernández Abrego, Junwhan Ahn, Jacob Austin, Paul Barham, Jan A. Botha, James Bradbury, Siddhartha Brahma, Kevin Michael Brooks, Michele Catasta, Yongzhou Cheng, Colin Cherry, Christopher A. Choquette-Choo, Aakanksha Chowdhery, C Crépy, Shachi Dave, Mostafa Dehghani, Sunipa Dev, Jacob Devlin, M. C. D'iaz, Nan Du, Ethan Dyer, Vladimir Feinberg, Fan Feng, Vlad Fienber, Markus Freitag, Xavier García, Sebastian Gehrmann, Lucas González, Guy Gur-Ari, Steven Hand, Hadi Hashemi, Le Hou, Joshua Howland, An Ren Hu, Jeffrey Hui, Jeremy Hurwitz, Michael Isard, Abe Ittycheriah, Matthew Jagielski, Wen Hao Jia, Kathleen Kenealy, Maxim Krikun, Sneha Kudugunta, Chang Lan, Katherine Lee, Benjamin Lee, Eric Li, Mu-Li Li, Wei Li, Yaguang Li, Jun Yu Li, Hyeontaek Lim, Han Lin, Zhong-Zhong Liu, Frederick Liu, Marcello Maggioni, Aroma Mahendru, Joshua Maynez, Vedant Misra, Maysam Moussalem, Zachary Nado, John Nham, Eric Ni, Andrew Nystrom, Alicia Parrish, Marie Pellat, Martin Polacek, Oleksandr Polozov, Reiner Pope, Siyuan Qiao, Emily Reif, Bryan Richter, Parker Riley, Alexandra Ros, Aurko Roy, Brennan Saeta, Rajkumar Samuel, Renee Marie Shelby, Ambrose Slone, Daniel Smilkov, David R. So, Daniela Sohn, Simon Tokumine, Dasha Valter, Vijay Vasudevan, Kiran Vodrahalli, Xuezhi Wang, Pidong Wang, Zirui Wang, Tao Wang, John Wieting, Yuhuai Wu, Ke Xu, Yunhan Xu, Lin Wu Xue, Pengcheng Yin, Jiahui Yu, Qiaoling Zhang, Steven Zheng, Ce Zheng, Wei Zhou, Denny Zhou, Slav Petrov, and Yonghui Wu. Palm 2 technical report. ArXiv, abs/2305.10403, 2023.

Vijay Arya, Rachel KE Bellamy, Pin-Yu Chen, Amit Dhurandhar, Michael Hind, Samuel C Hoffman, Stephanie Houde, Q Vera Liao, Ronny Luss, Aleksandra Mojsilović, et al. One explanation does not fit all: A toolkit and taxonomy of ai explainability techniques. arXiv preprint arXiv:1909.03012, 2019.

Eleftherios Avramidis and Vivien Macketanz. Linguistically motivated evaluation of machine translation metrics based on a challenge set. In *Proceedings of the Seventh Conference on Machine Translation. Conference on Machine Translation (WMT-2022), December 7-8, Abu Dhabi, United Arab Emirates.* Association for Computational Linguistics, 12 2022.

Eleftherios Avramidis, Shushen Manakhimova, Vivien Macketanz, and Sebastian Möller. Challenging the state-of-the-art machine translation metrics from a linguistic perspective. In Philipp Koehn, Barry Haddow, Tom Kocmi, and Christof Monz, editors, *Proceedings of the Eighth Conference on Machine Translation*, pages 713–729, Singapore, December

- 2023. Association for Computational Linguistics. doi: 10.18653/v1/2023.wmt-1.58. URL https://aclanthology.org/2023.wmt-1.58.
- Fatemeh Azadi, Heshaam Faili, and Mohammad Javad Dousti. Mismatching-aware unsupervised translation quality estimation for low-resource languages. ArXiv, abs/2208.00463, 2022.
- Satanjeev Banerjee and Alon Lavie. METEOR: An automatic metric for MT evaluation with improved correlation with human judgments. In *Proceedings of the ACL Workshop on Intrinsic and Extrinsic Evaluation Measures for Machine Translation and/or Summarization*, pages 65–72, Ann Arbor, Michigan, jun 2005. Association for Computational Linguistics. URL https://www.aclweb.org/anthology/W05-0909.
- Keqin Bao, Yu Wan, Dayiheng Liu, Baosong Yang, Wenqiang Lei, Xiangnan He, Derek F.Wong, and Jun Xie. Towards fine-grained information: Identifying the type and location of translation errors. ArXiv, abs/2302.08975, 2023.
- Alejandro Barredo Arrieta, Natalia Díaz-Rodríguez, Javier Del Ser, Adrien Bennetot, Siham Tabik, Alberto Barbado, Salvador Garcia, Sergio Gil-Lopez, Daniel Molina, Richard Benjamins, Raja Chatila, and Francisco Herrera. Explainable artificial intelligence (xai): Concepts, taxonomies, opportunities and challenges toward responsible ai. *Information Fusion*, 58:82–115, 2020. ISSN 1566-2535. doi: https://doi.org/10.1016/j.inffus.2019.12.012. URL https://www.sciencedirect.com/science/article/pii/S1566253519308103.
- Jonas Belouadi and Steffen Eger. UScore: An effective approach to fully unsupervised evaluation metrics for machine translation. In *Proceedings of the 17th Conference of the European Chapter of the Association for Computational Linguistics*, pages 358–374, Dubrovnik, Croatia, May 2023. Association for Computational Linguistics. URL https://aclanthology.org/2023.eacl-main.27.
- Steven Bills, Nick Cammarata, Dan Mossing, Henk Tillman, Leo Gao, Gabriel Goh, Ilya Sutskever, Jan Leike, Jeff Wu, and William Saunders. Language models can explain neurons in language models. URL https://openaipublic.blob.core.windows.net/neuron-explainer/paper/index.html, 2023. (Date accessed: 14.05.2023).
- Or Biran and Courtenay V. Cotton. Explanation and justification in machine learning: A survey. In *IJCAI 2017 Workshop on Explainable Artificial Intelligence (XAI)*, 2017. URL http://www.cs.columbia.edu/~orb/papers/xai_survey_paper_2017.pdf.
- Frederic Blain, Chrysoula Zerva, Ricardo Ribeiro, Nuno M. Guerreiro, Diptesh Kanojia, José G. C. de Souza, Beatriz Silva, Tânia Vaz, Yan Jingxuan, Fatemeh Azadi, Constantin Orasan, and André Martins. Findings of the WMT 2023 shared task on quality estimation. In Philipp Koehn, Barry Haddow, Tom Kocmi, and Christof Monz, editors, *Proceedings of the Eighth Conference on Machine Translation*, pages 629–653, Singapore, December 2023. Association for Computational Linguistics. doi: 10.18653/v1/2023.wmt-1.52. URL https://aclanthology.org/2023.wmt-1.52.
- Su Lin Blodgett, Solon Barocas, Hal Daumé III, and Hanna Wallach. Language (technology) is power: A critical survey of "bias" in NLP. In *Proceedings of the 58th Annual Meeting*

- of the Association for Computational Linguistics, pages 5454-5476, Online, July 2020. Association for Computational Linguistics. doi: 10.18653/v1/2020.acl-main.485. URL https://aclanthology.org/2020.acl-main.485.
- Francesco Bodria, Fosca Giannotti, Riccardo Guidotti, Francesca Naretto, Dino Pedreschi, and Salvatore Rinzivillo. Benchmarking and survey of explanation methods for black box models. *Data Mining and Knowledge Discovery*, Jun 2023. ISSN 1573-756X. doi: 10.1007/s10618-023-00933-9. URL https://doi.org/10.1007/s10618-023-00933-9.
- Tom Brown, Benjamin Mann, Nick Ryder, Melanie Subbiah, Jared D Kaplan, Prafulla Dhariwal, Arvind Neelakantan, Pranav Shyam, Girish Sastry, Amanda Askell, Sandhini Agarwal, Ariel Herbert-Voss, Gretchen Krueger, Tom Henighan, Rewon Child, Aditya Ramesh, Daniel Ziegler, Jeffrey Wu, Clemens Winter, Chris Hesse, Mark Chen, Eric Sigler, Mateusz Litwin, Scott Gray, Benjamin Chess, Jack Clark, Christopher Berner, Sam McCandlish, Alec Radford, Ilya Sutskever, and Dario Amodei. Language models are few-shot learners. In H. Larochelle, M. Ranzato, R. Hadsell, M.F. Balcan, and H. Lin, editors, Advances in Neural Information Processing Systems, volume 33, pages 1877–1901. Curran Associates, Inc., 2020. URL https://proceedings.neurips.cc/paper_files/paper/2020/file/1457c0d6bfcb4967418bfb8ac142f64a-Paper.pdf.
- Diogo V. Carvalho, Eduardo M. Pereira, and Jaime S. Cardoso. Machine learning interpretability: A survey on methods and metrics. *Electronics*, 8(8), 2019. ISSN 2079-9292. doi: 10.3390/electronics8080832. URL https://www.mdpi.com/2079-9292/8/8/832.
- Asli Celikyilmaz, Elizabeth Clark, and Jianfeng Gao. Evaluation of text generation: A survey. ArXiv, abs/2006.14799, 2020.
- Hanjie Chen, Guangtao Zheng, and Yangfeng Ji. Generating hierarchical explanations on text classification via feature interaction detection. In *Proceedings of the 58th Annual Meeting of the Association for Computational Linguistics*, pages 5578–5593, Online, July 2020. Association for Computational Linguistics. doi: 10.18653/v1/2020.acl-main.494. URL https://aclanthology.org/2020.acl-main.494.
- Hanjie Chen, Song Feng, Jatin Ganhotra, Hui Wan, Chulaka Gunasekara, Sachindra Joshi, and Yangfeng Ji. Explaining neural network predictions on sentence pairs via learning word-group masks. In *Proceedings of the 2021 Conference of the North American Chapter of the Association for Computational Linguistics: Human Language Technologies*, pages 3917–3930, Online, jun 2021. Association for Computational Linguistics. doi: 10.18653/v1/2021.naacl-main.306. URL https://aclanthology.org/2021.naacl-main.306.
- Xiaoyu Chen, Daimeng Wei, Hengchao Shang, Zongyao Li, Zhanglin Wu, Zhengzhe Yu, Ting Zhu, Mengli Zhu, Ning Xie, Lizhi Lei, Shimin Tao, Hao Yang, and Ying Qin. Exploring robustness of machine translation metrics: A study of twenty-two automatic metrics in the WMT22 metric task. In *Proceedings of the Seventh Conference on Machine Translation (WMT)*, pages 530–540, Abu Dhabi, United Arab Emirates (Hybrid), December 2022. Association for Computational Linguistics. URL https://aclanthology.org/2022.wmt-1.46.

- Yanran Chen and Steffen Eger. MENLI: Robust evaluation metrics from natural language inference. Transactions of the Association for Computational Linguistics, 11:804–825, 2023. doi: 10.1162/tacl_a_00576. URL https://aclanthology.org/2023.tacl-1.47.
- Yi Chen, Rui Wang, Haiyun Jiang, Shuming Shi, and Ruifeng Xu. Exploring the use of large language models for reference-free text quality evaluation: An empirical study. In Jong C. Park, Yuki Arase, Baotian Hu, Wei Lu, Derry Wijaya, Ayu Purwarianti, and Adila Alfa Krisnadhi, editors, Findings of the Association for Computational Linguistics: IJCNLP-AACL 2023 (Findings), pages 361–374, Nusa Dua, Bali, November 2023. Association for Computational Linguistics. URL https://aclanthology.org/2023.findings-ijcnlp. 32.
- Cheng-Han Chiang and Hung-yi Lee. Can large language models be an alternative to human evaluations? In Anna Rogers, Jordan Boyd-Graber, and Naoaki Okazaki, editors, Proceedings of the 61st Annual Meeting of the Association for Computational Linguistics (Volume 1: Long Papers), pages 15607–15631, Toronto, Canada, July 2023. Association for Computational Linguistics. doi: 10.18653/v1/2023.acl-long.870. URL https://aclanthology.org/2023.acl-long.870.
- Marina Danilevsky, Kun Qian, Ranit Aharonov, Yannis Katsis, Ban Kawas, and Prithviraj Sen. A survey of the state of explainable AI for natural language processing. In *Proceedings* of the 1st Conference of the Asia-Pacific Chapter of the Association for Computational Linguistics and the 10th International Joint Conference on Natural Language Processing, pages 447–459, Suzhou, China, dec 2020. Association for Computational Linguistics. URL https://aclanthology.org/2020.aacl-main.46.
- Michael Desmond, Evelyn Duesterwald, Kristina Brimijoin, Michelle Brachman, and Qian Pan. Semi-automated data labeling. In Hugo Jair Escalante and Katja Hofmann, editors, Proceedings of the NeurIPS 2020 Competition and Demonstration Track, volume 133 of Proceedings of Machine Learning Research, pages 156–169. PMLR, 06–12 Dec 2021. URL https://proceedings.mlr.press/v133/desmond21a.html.
- Finale Doshi-Velez and Been Kim. Towards a rigorous science of interpretable machine learning. arXiv: Machine Learning, 2017.
- Filip Karlo Došilović, Mario Brčić, and Nikica Hlupić. Explainable artificial intelligence: A survey. In 2018 41st International Convention on Information and Communication Technology, Electronics and Microelectronics (MIPRO), pages 0210–0215, 2018. doi: 10. 23919/mipro.2018.8400040.
- Melda Eksi, Erik Gelbing, Jonathan Stieber, and Chi Viet Vu. Explaining errors in machine translation with absolute gradient ensembles. In *Proceedings of the 2nd Workshop on Evaluation and Comparison of NLP Systems*, pages 238–249, Punta Cana, Dominican Republic, November 2021. Association for Computational Linguistics. doi: 10.18653/v1/2021.eval4nlp-1.23. URL https://aclanthology.org/2021.eval4nlp-1.23.
- Patrick Fernandes, António Farinhas, Ricardo Rei, José G. C. de Souza, Perez Ogayo, Graham Neubig, and Andre Martins. Quality-aware decoding for neural machine translation.

- In Proceedings of the 2022 Conference of the North American Chapter of the Association for Computational Linguistics: Human Language Technologies, pages 1396–1412, Seattle, United States, July 2022a. Association for Computational Linguistics. doi: 10.18653/v1/2022.naacl-main.100. URL https://aclanthology.org/2022.naacl-main.100.
- Patrick Fernandes, Marcos Vinicius Treviso, Danish Pruthi, Andre Martins, and Graham Neubig. Learning to scaffold: Optimizing model explanations for teaching. In Alice H. Oh, Alekh Agarwal, Danielle Belgrave, and Kyunghyun Cho, editors, *Advances in Neural Information Processing Systems*, 2022b. URL https://openreview.net/forum?id=V5rlSPsHpkf.
- Patrick Fernandes, Daniel Deutsch, Mara Finkelstein, Parker Riley, André Martins, Graham Neubig, Ankush Garg, Jonathan Clark, Markus Freitag, and Orhan Firat. The devil is in the errors: Leveraging large language models for fine-grained machine translation evaluation. In Philipp Koehn, Barry Haddow, Tom Kocmi, and Christof Monz, editors, *Proceedings of the Eighth Conference on Machine Translation*, pages 1066–1083, Singapore, December 2023. Association for Computational Linguistics. doi: 10.18653/v1/2023.wmt-1.100. URL https://aclanthology.org/2023.wmt-1.100.
- Marina Fomicheva, Shuo Sun, Lisa Yankovskaya, Frédéric Blain, Francisco Guzmán, Mark Fishel, Nikolaos Aletras, Vishrav Chaudhary, and Lucia Specia. Unsupervised quality estimation for neural machine translation. *Transactions of the Association for Computational Linguistics*, 8:539–555, 2020. doi: 10.1162/tacl_a_00330. URL https://aclanthology.org/2020.tacl-1.35.
- Marina Fomicheva, Piyawat Lertvittayakumjorn, Wei Zhao, Steffen Eger, and Yang Gao. The Eval4NLP shared task on explainable quality estimation: Overview and results. In *Proceedings of the 2nd Workshop on Evaluation and Comparison of NLP Systems*, pages 165–178, Punta Cana, Dominican Republic, November 2021. Association for Computational Linguistics. doi: 10.18653/v1/2021.eval4nlp-1.17. URL https://aclanthology.org/2021.eval4nlp-1.17.
- Marina Fomicheva, Lucia Specia, and Nikolaos Aletras. Translation error detection as rationale extraction. In *Findings of the Association for Computational Linguistics: ACL 2022*, pages 4148–4159, Dublin, Ireland, May 2022. Association for Computational Linguistics. doi: 10.18653/v1/2022.findings-acl.327. URL https://aclanthology.org/2022.findings-acl.327.
- Timo Freiesleben and Gunnar König. Dear xai community, we need to talk! In Luca Longo, editor, *Explainable Artificial Intelligence*, pages 48–65, Cham, 2023. Springer Nature Switzerland. ISBN 978-3-031-44064-9.
- Markus Freitag, George Foster, David Grangier, Viresh Ratnakar, Qijun Tan, and Wolfgang Macherey. Experts, errors, and context: A large-scale study of human evaluation for machine translation. *Transactions of the Association for Computational Linguistics*, 9: 1460–1474, 2021a. doi: 10.1162/tacl_a_00437. URL https://aclanthology.org/2021.tacl-1.87.

- Markus Freitag, Ricardo Rei, Nitika Mathur, Chi-kiu Lo, Craig Stewart, George Foster, Alon Lavie, and Ondřej Bojar. Results of the WMT21 metrics shared task: Evaluating metrics with expert-based human evaluations on TED and news domain. In *Proceedings of the Sixth Conference on Machine Translation*, pages 733–774, Online, November 2021b. Association for Computational Linguistics. URL https://aclanthology.org/2021.wmt-1.73.
- Markus Freitag, Ricardo Rei, Nitika Mathur, Chi-kiu Lo, Craig Stewart, Eleftherios Avramidis, Tom Kocmi, George Foster, Alon Lavie, and André F. T. Martins. Results of WMT22 metrics shared task: Stop using BLEU neural metrics are better and more robust. In *Proceedings of the Seventh Conference on Machine Translation (WMT)*, pages 46–68, Abu Dhabi, United Arab Emirates (Hybrid), December 2022. Association for Computational Linguistics. URL https://aclanthology.org/2022.wmt-1.2.
- Markus Freitag, Nitika Mathur, Chi-kiu Lo, Eleftherios Avramidis, Ricardo Rei, Brian Thompson, Tom Kocmi, Frederic Blain, Daniel Deutsch, Craig Stewart, Chrysoula Zerva, Sheila Castilho, Alon Lavie, and George Foster. Results of WMT23 metrics shared task: Metrics might be guilty but references are not innocent. In Philipp Koehn, Barry Haddow, Tom Kocmi, and Christof Monz, editors, *Proceedings of the Eighth Conference on Machine Translation*, pages 578–628, Singapore, December 2023. Association for Computational Linguistics. doi: 10.18653/v1/2023.wmt-1.51. URL https://aclanthology.org/2023.wmt-1.51.
- Alex A Freitas. Comprehensible classification models: a position paper. ACM SIGKDD explorations newsletter, 15(1):1–10, 2014.
- Jinlan Fu, See-Kiong Ng, Zhengbao Jiang, and Pengfei Liu. Gptscore: Evaluate as you desire. ArXiv, abs/2302.04166, 2023.
- Sebastian Gehrmann, Hendrik Strobelt, Robert Krüger, Hanspeter Pfister, and Alexander M. Rush. Visual interaction with deep learning models through collaborative semantic inference. *IEEE Transactions on Visualization and Computer Graphics*, 26(1):884–894, 2020. doi: 10.1109/TVCG.2019.2934595.
- Sebastian Gehrmann, Elizabeth Clark, and Thibault Sellam. Repairing the cracked foundation: A survey of obstacles in evaluation practices for generated text. *J. Artif. Int. Res.*, 77, may 2023. ISSN 1076-9757. doi: 10.1613/jair.1.13715. URL https://doi.org/10.1613/jair.1.13715.
- Xiang Geng, Zhejian Lai, Yu Zhang, Shimin Tao, Hao Yang, Jiajun Chen, and Shujian Huang. Unify word-level and span-level tasks: NJUNLP's participation for the WMT2023 quality estimation shared task. In Philipp Koehn, Barry Haddow, Tom Kocmi, and Christof Monz, editors, *Proceedings of the Eighth Conference on Machine Translation*, pages 829–834, Singapore, December 2023. Association for Computational Linguistics. doi: 10.18653/v1/2023.wmt-1.71. URL https://aclanthology.org/2023.wmt-1.71.
- Leilani H. Gilpin, David Bau, Ben Z. Yuan, Ayesha Bajwa, Michael Specter, and Lalana Kagal. Explaining explanations: An overview of interpretability of machine learning.

- In 2018 IEEE 5th International Conference on Data Science and Advanced Analytics (DSAA), pages 80–89, 2018. doi: 10.1109/DSAA.2018.00018.
- Olga Golovneva, Moya Peng Chen, Spencer Poff, Martin Corredor, Luke Zettlemoyer, Maryam Fazel-Zarandi, and Asli Celikyilmaz. ROSCOE: A suite of metrics for scoring step-by-step reasoning. In *The Eleventh International Conference on Learning Representations*, 2023. URL https://openreview.net/forum?id=xYlJRpzZtsY.
- Shreya Goyal, Sumanth Doddapaneni, Mitesh M. Khapra, and Balaraman Ravindran. A survey of adversarial defences and robustness in nlp. *ACM Comput. Surv.*, apr 2023. ISSN 0360-0300. doi: 10.1145/3593042. URL https://doi.org/10.1145/3593042. Just Accepted.
- Yvette Graham, Timothy Baldwin, and Nitika Mathur. Accurate evaluation of segment-level machine translation metrics. In *Proceedings of the 2015 Conference of the North American Chapter of the Association for Computational Linguistics: Human Language Technologies*, pages 1183–1191, Denver, Colorado, 6 2015. Association for Computational Linguistics. doi: 10.3115/v1/N15-1124. URL https://aclanthology.org/N15-1124.
- Yvette Graham, Timothy Baldwin, Alistair Moffat, and Justin Zobel. Can machine translation systems be evaluated by the crowd alone. *Natural Language Engineering*, FirstView:1-28, 1 2016. ISSN 1469-8110. doi: 10.1017/S1351324915000339. URL http://journals.cambridge.org/article_S1351324915000339.
- Nuno M. Guerreiro, Elena Voita, and André Martins. Looking for a needle in a haystack: A comprehensive study of hallucinations in neural machine translation. In *Proceedings of the 17th Conference of the European Chapter of the Association for Computational Linguistics*, pages 1059–1075, Dubrovnik, Croatia, May 2023. Association for Computational Linguistics. URL https://aclanthology.org/2023.eacl-main.75.
- Riccardo Guidotti, Anna Monreale, Salvatore Ruggieri, Franco Turini, Fosca Giannotti, and Dino Pedreschi. A survey of methods for explaining black box models. *ACM Comput. Surv.*, 51(5), aug 2018. ISSN 0360-0300. doi: 10.1145/3236009. URL https://doi.org/10.1145/3236009.
- Sai Gurrapu, Ajay Kulkarni, Lifu Huang, Ismini Lourentzou, Laura J. Freeman, and Feras A. Batarseh. Rationalization for explainable nlp: A survey. ArXiv, abs/2301.08912, 2023.
- Xiaochuang Han, Byron C. Wallace, and Yulia Tsvetkov. Explaining black box predictions and unveiling data artifacts through influence functions. In *Proceedings of the 58th Annual Meeting of the Association for Computational Linguistics*, pages 5553–5563, Online, July 2020. Association for Computational Linguistics. doi: 10.18653/v1/2020.acl-main.492. URL https://aclanthology.org/2020.acl-main.492.
- Peter Hase and Mohit Bansal. Evaluating explainable AI: Which algorithmic explanations help users predict model behavior? In *Proceedings of the 58th Annual Meeting of the Association for Computational Linguistics*, pages 5540–5552, Online, jul 2020. Association

- for Computational Linguistics. doi: 10.18653/v1/2020.acl-main.491. URL https://aclanthology.org/2020.acl-main.491.
- Tianxing He, Jingyu Zhang, Tianle Wang, Sachin Kumar, Kyunghyun Cho, James Glass, and Yulia Tsvetkov. On the blind spots of model-based evaluation metrics for text generation. In Anna Rogers, Jordan Boyd-Graber, and Naoaki Okazaki, editors, *Proceedings of the 61st Annual Meeting of the Association for Computational Linguistics (Volume 1: Long Papers)*, pages 12067–12097, Toronto, Canada, July 2023. Association for Computational Linguistics. doi: 10.18653/v1/2023.acl-long.674. URL https://aclanthology.org/2023.acl-long.674.
- Andreas Holzinger, Matthias Dehmer, Frank Emmert-Streib, Rita Cucchiara, Isabelle Augenstein, Javier Del Ser, Wojciech Samek, Igor Jurisica, and Natalia Díaz-Rodríguez. Information fusion as an integrative cross-cutting enabler to achieve robust, explainable, and trustworthy medical artificial intelligence. *Information Fusion*, 79:263–278, 2022. ISSN 1566-2535. doi: https://doi.org/10.1016/j.inffus.2021.10.007. URL https://www.sciencedirect.com/science/article/pii/S1566253521002050.
- Alon Jacovi and Yoav Goldberg. Towards faithfully interpretable NLP systems: How should we define and evaluate faithfulness? In *Proceedings of the 58th Annual Meeting of the Association for Computational Linguistics*, pages 4198–4205, Online, jul 2020. Association for Computational Linguistics. doi: 10.18653/v1/2020.acl-main.386. URL https://www.aclweb.org/anthology/2020.acl-main.386.
- Alon Jacovi and Yoav Goldberg. Aligning faithful interpretations with their social attribution. Transactions of the Association for Computational Linguistics, 9:294–310, 2021. doi: 10.1162/tacl_a_00367. URL https://aclanthology.org/2021.tacl-1.18.
- Alon Jacovi, Jasmijn Bastings, Sebastian Gehrmann, Yoav Goldberg, and Katja Filippova. Diagnosing ai explanation methods with folk concepts of behavior. In *Proceedings of the 2023 ACM Conference on Fairness, Accountability, and Transparency*, FAccT '23, page 247, New York, NY, USA, 2023. Association for Computing Machinery. ISBN 9798400701924. doi: 10.1145/3593013.3593993. URL https://doi.org/10.1145/3593013.3593993.
- Inigo Jauregi Unanue, Jacob Parnell, and Massimo Piccardi. BERTTune: Fine-tuning neural machine translation with BERTScore. In *Proceedings of the 59th Annual Meeting of the Association for Computational Linguistics and the 11th International Joint Conference on Natural Language Processing (Volume 2: Short Papers)*, pages 915–924, Online, August 2021. Association for Computational Linguistics. doi: 10.18653/v1/2021.acl-short.115. URL https://aclanthology.org/2021.acl-short.115.
- Yunjie Ji, Yan Gong, Yiping Peng, Chao Ni, Peiyan Sun, Dongyu Pan, Baochang Ma, and Xiangang Li. Exploring chatgpt's ability to rank content: A preliminary study on consistency with human preferences, 2023.
- Yuchen Jiang, Tianyu Liu, Shuming Ma, Dongdong Zhang, Jian Yang, Haoyang Huang, Rico Sennrich, Ryan Cotterell, Mrinmaya Sachan, and Ming Zhou. BlonDe: An automatic evaluation metric for document-level machine translation. In *Proceedings of the*

- 2022 Conference of the North American Chapter of the Association for Computational Linguistics: Human Language Technologies, pages 1550–1565, Seattle, United States, July 2022. Association for Computational Linguistics. doi: 10.18653/v1/2022.naacl-main.111. URL https://aclanthology.org/2022.naacl-main.111.
- Weina Jin, Xiaoxiao Li, and Ghassan Hamarneh. Rethinking ai explainability and plausibility. ArXiv, abs/2303.17707, 2023.
- Yiming Ju, Yuanzhe Zhang, Zhao Yang, Zhongtao Jiang, Kang Liu, and Jun Zhao. Logic traps in evaluating attribution scores. In *Proceedings of the 60th Annual Meeting of the Association for Computational Linguistics (Volume 1: Long Papers)*, pages 5911–5922, Dublin, Ireland, May 2022. Association for Computational Linguistics. doi: 10.18653/v1/2022.acl-long.407. URL https://aclanthology.org/2022.acl-long.407.
- Tasnim Kabir and Marine Carpuat. The UMD submission to the explainable MT quality estimation shared task: Combining explanation models with sequence labeling. In *Proceedings of the 2nd Workshop on Evaluation and Comparison of NLP Systems*, pages 230–237, Punta Cana, Dominican Republic, November 2021. Association for Computational Linguistics. doi: 10.18653/v1/2021.eval4nlp-1.22. URL https://aclanthology.org/2021.eval4nlp-1.22.
- Moussa Kamal Eddine, Guokan Shang, and Michalis Vazirgiannis. DATScore: Evaluating translation with data augmented translations. In *Findings of the Association for Computational Linguistics: EACL 2023*, pages 942–952, Dubrovnik, Croatia, May 2023. Association for Computational Linguistics. URL https://aclanthology.org/2023.findings-eacl.69.
- Marzena Karpinska, Nishant Raj, Katherine Thai, Yixiao Song, Ankita Gupta, and Mohit Iyyer. DEMETR: Diagnosing evaluation metrics for translation. In *Proceedings of the 2022 Conference on Empirical Methods in Natural Language Processing*, pages 9540–9561, Abu Dhabi, United Arab Emirates, December 2022. Association for Computational Linguistics. URL https://aclanthology.org/2022.emnlp-main.649.
- Marvin Kaster, Wei Zhao, and Steffen Eger. Global explainability of BERT-based evaluation metrics by disentangling along linguistic factors. In *Proceedings of the 2021 Conference on Empirical Methods in Natural Language Processing*, pages 8912–8925, Online and Punta Cana, Dominican Republic, November 2021. Association for Computational Linguistics. doi: 10.18653/v1/2021.emnlp-main.701. URL https://aclanthology.org/2021.emnlp-main.701.
- Tom Kocmi and Christian Federmann. GEMBA-MQM: Detecting translation quality error spans with GPT-4. In Philipp Koehn, Barry Haddow, Tom Kocmi, and Christof Monz, editors, *Proceedings of the Eighth Conference on Machine Translation*, pages 768–775, Singapore, December 2023a. Association for Computational Linguistics. doi: 10.18653/v1/2023.wmt-1.64. URL https://aclanthology.org/2023.wmt-1.64.
- Tom Kocmi and Christian Federmann. Large language models are state-of-the-art evaluators of translation quality. In Mary Nurminen, Judith Brenner, Maarit Koponen, Sirkku

- Latomaa, Mikhail Mikhailov, Frederike Schierl, Tharindu Ranasinghe, Eva Vanmassenhove, Sergi Alvarez Vidal, Nora Aranberri, Mara Nunziatini, Carla Parra Escartín, Mikel Forcada, Maja Popovic, Carolina Scarton, and Helena Moniz, editors, *Proceedings of the 24th Annual Conference of the European Association for Machine Translation*, pages 193–203, Tampere, Finland, June 2023b. European Association for Machine Translation. URL https://aclanthology.org/2023.eamt-1.19.
- Josua Krause, Adam Perer, and Kenney Ng. Interacting with predictions: Visual inspection of black-box machine learning models. In *Proceedings of the 2016 CHI conference on human factors in computing systems*, pages 5686–5697, 2016.
- Todd Kulesza, Margaret Burnett, Weng-Keen Wong, and Simone Stumpf. Principles of explanatory debugging to personalize interactive machine learning. In *Proceedings of the 20th international conference on intelligent user interfaces*, pages 126–137, 2015.
- Vivian Lai, Han Liu, and Chenhao Tan. "why is' chicago'deceptive?" towards building model-driven tutorials for humans. In *Proceedings of the 2020 CHI Conference on Human Factors in Computing Systems*, pages 1–13, 2020.
- Christoph Leiter, Piyawat Lertvittayakumjorn, Marina Fomicheva, Wei Zhao, Yang Gao, and Steffen Eger. Towards explainable evaluation metrics for natural language generation, 2022a.
- Christoph Leiter, Hoa Nguyen, and Steffen Eger. Bmx: Boosting machine translation metrics with explainability. ArXiv, 2212.10469v2, 2022b.
- Christoph Leiter, Juri Opitz, Daniel Deutsch, Yang Gao, Rotem Dror, and Steffen Eger. The eval4nlp 2023 shared task on prompting large language models as explainable metrics. ArXiv, abs/2310.19792, 2023.
- Christoph Wolfgang Leiter. Reference-free word- and sentence-level translation evaluation with token-matching metrics. In *Proceedings of the 2nd Workshop on Evaluation and Comparison of NLP Systems*, pages 157–164, Punta Cana, Dominican Republic, November 2021. Association for Computational Linguistics. doi: 10.18653/v1/2021.eval4nlp-1. 16. URL https://aclanthology.org/2021.eval4nlp-1.16.
- Piyawat Lertvittayakumjorn and Francesca Toni. Explanation-Based Human Debugging of NLP Models: A Survey. *Transactions of the Association for Computational Linguistics*, 9:1508–1528, 12 2021. ISSN 2307-387X. doi: 10.1162/tacl_a_00440. URL https://doi.org/10.1162/tacl_a_00440.
- Piyawat Lertvittayakumjorn, Ivan Petej, Yang Gao, Yamuna Krishnamurthy, Anna Van Der Gaag, Robert Jago, and Kostas Stathis. Supporting complaints investigation for nursing and midwifery regulatory agencies. In *Proceedings of the 59th Annual Meeting of the Association for Computational Linguistics and the 11th International Joint Conference on Natural Language Processing: System Demonstrations*, pages 81–91, Online, August 2021. Association for Computational Linguistics. doi: 10.18653/v1/2021.acl-demo.10. URL https://aclanthology.org/2021.acl-demo.10.

- Mike Lewis, Yinhan Liu, Naman Goyal, Marjan Ghazvininejad, Abdelrahman Mohamed, Omer Levy, Veselin Stoyanov, and Luke Zettlemoyer. BART: Denoising sequence-to-sequence pre-training for natural language generation, translation, and comprehension. In *Proceedings of the 58th Annual Meeting of the Association for Computational Linguistics*, pages 7871–7880, Online, jul 2020. Association for Computational Linguistics. doi: 10. 18653/v1/2020.acl-main.703. URL https://aclanthology.org/2020.acl-main.703.
- Bo Li, Peng Qi, Bo Liu, Shuai Di, Jingen Liu, Jiquan Pei, Jinfeng Yi, and Bowen Zhou. Trustworthy ai: From principles to practices. *ACM Comput. Surv.*, 55(9), jan 2023a. ISSN 0360-0300. doi: 10.1145/3555803. URL https://doi.org/10.1145/3555803.
- Yuang Li, Chang Su, Ming Zhu, Mengyao Piao, Xinglin Lyu, Min Zhang, and Hao Yang. HW-TSC 2023 submission for the quality estimation shared task. In Philipp Koehn, Barry Haddow, Tom Kocmi, and Christof Monz, editors, *Proceedings of the Eighth Conference on Machine Translation*, pages 835–840, Singapore, December 2023b. Association for Computational Linguistics. doi: 10.18653/v1/2023.wmt-1.72. URL https://aclanthology.org/2023.wmt-1.72.
- Pantelis Linardatos, Vasilis Papastefanopoulos, and Sotiris Kotsiantis. Explainable ai: A review of machine learning interpretability methods. *Entropy*, 23(1), 2021. ISSN 1099-4300. doi: 10.3390/e23010018. URL https://www.mdpi.com/1099-4300/23/1/18.
- Zachary Lipton. The mythos of model interpretability. Communications of the ACM, 61, 10 2016. doi: 10.1145/3233231.
- Nelson F. Liu, Matt Gardner, Yonatan Belinkov, Matthew E. Peters, and Noah A. Smith. Linguistic knowledge and transferability of contextual representations. In *Proceedings of the 2019 Conference of the North American Chapter of the Association for Computational Linguistics: Human Language Technologies, Volume 1 (Long and Short Papers)*, pages 1073–1094, Minneapolis, Minnesota, June 2019. Association for Computational Linguistics. doi: 10.18653/v1/N19-1112. URL https://aclanthology.org/N19-1112.
- Yang Liu, Dan Iter, Yichong Xu, Shuohang Wang, Ruochen Xu, and Chenguang Zhu. G-eval: Nlg evaluation using gpt-4 with better human alignment, 2023.
- Chi-kiu Lo, Samuel Larkin, and Rebecca Knowles. Metric score landscape challenge (MSLC23): Understanding metrics' performance on a wider landscape of translation quality. In Philipp Koehn, Barry Haddow, Tom Kocmi, and Christof Monz, editors, *Proceedings of the Eighth Conference on Machine Translation*, pages 776–799, Singapore, December 2023. Association for Computational Linguistics. doi: 10.18653/v1/2023.wmt-1.65. URL https://aclanthology.org/2023.wmt-1.65.
- Arle Lommel, Aljoscha Burchardt, and Hans Uszkoreit. Multidimensional quality metrics (mqm): A framework for declaring and describing translation quality metrics. Tradumàtica: tecnologies de la traducció, 0:455–463, 12 2014. doi: 10.5565/rev/tradumatica.77.
- Qingyu Lu, Liang Ding, Liping Xie, Kanjian Zhang, Derek F. Wong, and Dacheng Tao. Toward human-like evaluation for natural language generation with error analysis. In Anna

- Rogers, Jordan Boyd-Graber, and Naoaki Okazaki, editors, *Proceedings of the 61st Annual Meeting of the Association for Computational Linguistics (Volume 1: Long Papers)*, pages 5892–5907, Toronto, Canada, July 2023a. Association for Computational Linguistics. doi: 10.18653/v1/2023.acl-long.324. URL https://aclanthology.org/2023.acl-long.324.
- Qingyu Lu, Baopu Qiu, Liang Ding, Liping Xie, and Dacheng Tao. Error analysis prompting enables human-like translation evaluation in large language models: A case study on chatgpt. ArXiv, abs/2303.13809, 2023b. URL https://api.semanticscholar.org/CorpusID:257756967.
- Scott M Lundberg and Su-In Lee. A unified approach to interpreting model predictions. In I. Guyon, U. V. Luxburg, S. Bengio, H. Wallach, R. Fergus, S. Vishwanathan, and R. Garnett, editors, *Advances in Neural Information Processing Systems* 30, pages 4765–4774. Curran Associates, Inc., 2017. URL http://papers.nips.cc/paper/7062-a-unified-approach-to-interpreting-model-predictions.pdf.
- Oisin Mac Aodha, Shihan Su, Yuxin Chen, Pietro Perona, and Yisong Yue. Teaching categories to human learners with visual explanations. In *Proceedings of the IEEE Conference on Computer Vision and Pattern Recognition*, pages 3820–3828, 2018.
- Andreas Madsen, Siva Reddy, and Sarath Chandar. Post-hoc interpretability for neural NLP: A survey. *ACM Computing Surveys*, 55(8):1–42, dec 2022. doi: 10.1145/3546577. URL https://doi.org/10.1145%2F3546577.
- Benjamin Marie, Atsushi Fujita, and Raphael Rubino. Scientific credibility of machine translation research: A meta-evaluation of 769 papers. In *Proceedings of the 59th Annual Meeting of the Association for Computational Linguistics and the 11th International Joint Conference on Natural Language Processing (Volume 1: Long Papers)*, pages 7297–7306, Online, August 2021. Association for Computational Linguistics. doi: 10.18653/v1/2021. acl-long.566. URL https://aclanthology.org/2021.acl-long.566.
- Nitika Mathur, Johnny Wei, Markus Freitag, Qingsong Ma, and Ondřej Bojar. Results of the WMT20 metrics shared task. In *Proceedings of the Fifth Conference on Machine Translation*, pages 688–725, Online, nov 2020. Association for Computational Linguistics. URL https://aclanthology.org/2020.wmt-1.77.
- Tim Miller. Explanation in artificial intelligence: Insights from the social sciences. *Artificial Intelligence*, 267:1–38, 2019. ISSN 0004-3702. doi: https://doi.org/10.1016/j.artint.2018.07.007. URL https://www.sciencedirect.com/science/article/pii/S0004370218305988.
- Nafise Sadat Moosavi, Andreas Rücklé, Dan Roth, and Iryna Gurevych. Scigen: a dataset for reasoning-aware text generation from scientific tables. In *Thirty-fifth Conference on Neural Information Processing Systems Datasets and Benchmarks Track (Round 2)*, 2021. URL https://openreview.net/forum?id=Jul-uX7EV_I.
- Elena Murgolo, Javad Pourmostafa Roshan Sharami, and Dimitar Shterionov. A quality estimation and quality evaluation tool for the translation industry. In *Proceedings of*

- the 23rd Annual Conference of the European Association for Machine Translation, pages 307–308, Ghent, Belgium, June 2022. European Association for Machine Translation. URL https://aclanthology.org/2022.eamt-1.43.
- OpenAI. Introducing chatgpt. URL https://openai.com/blog/chatgpt, 2023a. (Date accessed: 24.04.2023).
- OpenAI. Gpt-4 technical report. ArXiv, abs/2303.08774, 2023b.
- Juri Opitz and Anette Frank. SBERT studies meaning representations: Decomposing sentence embeddings into explainable semantic features. In Proceedings of the 2nd Conference of the Asia-Pacific Chapter of the Association for Computational Linguistics and the 12th International Joint Conference on Natural Language Processing (Volume 1: Long Papers), pages 625–638, Online only, November 2022. Association for Computational Linguistics. URL https://aclanthology.org/2022.aacl-main.48.
- Kishore Papineni, Salim Roukos, Todd Ward, and Wei-Jing Zhu. Bleu: a method for automatic evaluation of machine translation. In *Proceedings of the 40th Annual Meeting of the Association for Computational Linguistics*, pages 311–318, Philadelphia, Pennsylvania, USA, jul 2002. Association for Computational Linguistics. doi: 10.3115/1073083.1073135. URL https://www.aclweb.org/anthology/P02-1040.
- Jan-Thorsten Peter, David Vilar, Daniel Deutsch, Mara Finkelstein, Juraj Juraska, and Markus Freitag. There's no data like better data: Using QE metrics for MT data filtering. In Philipp Koehn, Barry Haddow, Tom Kocmi, and Christof Monz, editors, *Proceedings of the Eighth Conference on Machine Translation*, pages 561–577, Singapore, December 2023. Association for Computational Linguistics. doi: 10.18653/v1/2023.wmt-1.50. URL https://aclanthology.org/2023.wmt-1.50.
- Maxime Peyrard. Studying summarization evaluation metrics in the appropriate scoring range. In *Proceedings of the 57th Annual Meeting of the Association for Computational Linguistics*, pages 5093–5100, Florence, Italy, July 2019. Association for Computational Linguistics. doi: 10.18653/v1/P19-1502. URL https://aclanthology.org/P19-1502.
- Pearl Pu and Li Chen. Trust building with explanation interfaces. In *Proceedings of the* 11th international conference on Intelligent user interfaces, pages 93–100, 2006.
- Kun Qian, Marina Danilevsky, Yannis Katsis, Ban Kawas, Erick Oduor, Lucian Popa, and Yunyao Li. Xnlp: A living survey for xai research in natural language processing. In 26th International Conference on Intelligent User Interfaces Companion, IUI '21 Companion, page 78–80, New York, NY, USA, 2021. Association for Computing Machinery. ISBN 9781450380188. doi: 10.1145/3397482.3450728. URL https://doi.org/10.1145/3397482.3450728.
- Nazneen Fatema Rajani, Bryan McCann, Caiming Xiong, and Richard Socher. Explain yourself! leveraging language models for commonsense reasoning. In *Proceedings of the 57th Annual Meeting of the Association for Computational Linguistics*, pages 4932–4942, Florence, Italy, July 2019. Association for Computational Linguistics. doi: 10.18653/v1/P19-1487. URL https://aclanthology.org/P19-1487.

- Miguel Moura Ramos, Patrick Fernandes, António Farinhas, and Andr'e F. T. Martins. Aligning neural machine translation models: Human feedback in training and inference. ArXiv, abs/2311.09132, 2023.
- Tharindu Ranasinghe, Constantin Orasan, and Ruslan Mitkov. TransQuest: Translation quality estimation with cross-lingual transformers. In *Proceedings of the 28th International Conference on Computational Linguistics*, pages 5070–5081, Barcelona, Spain (Online), dec 2020a. International Committee on Computational Linguistics. doi: 10.18653/v1/2020.coling-main.445. URL https://aclanthology.org/2020.coling-main.445.
- Tharindu Ranasinghe, Constantin Orasan, and Ruslan Mitkov. TransQuest at WMT2020: Sentence-level direct assessment. In *Proceedings of the Fifth Conference on Machine Translation*, pages 1049–1055, Online, November 2020b. Association for Computational Linguistics. URL https://aclanthology.org/2020.wmt-1.122.
- Ricardo Rei, Craig Stewart, Ana C Farinha, and Alon Lavie. COMET: A neural framework for MT evaluation. In *Proceedings of the 2020 Conference on Empirical Methods in Natural Language Processing (EMNLP)*, pages 2685–2702, Online, nov 2020. Association for Computational Linguistics. doi: 10.18653/v1/2020.emnlp-main.213. URL https://aclanthology.org/2020.emnlp-main.213.
- Ricardo Rei, José G. C. De Souza, Duarte Alves, Chrysoula Zerva, Ana C Farinha, Taisiya Glushkova, Alon Lavie, Luisa Coheur, and André F. T. Martins. COMET-22: Unbabel-IST 2022 submission for the metrics shared task. In *Proceedings of the Seventh Conference on Machine Translation (WMT)*, pages 578–585, Abu Dhabi, United Arab Emirates (Hybrid), December 2022a. Association for Computational Linguistics. URL https://aclanthology.org/2022.wmt-1.52.
- Ricardo Rei, Marcos Treviso, Nuno M. Guerreiro, Chrysoula Zerva, Ana C Farinha, Christine Maroti, José G. C. De Souza, Taisiya Glushkova, Duarte Alves, Luisa Coheur, Alon Lavie, and André F. T. Martins. CometKiwi: IST-unbabel 2022 submission for the quality estimation shared task. In *Proceedings of the Seventh Conference on Machine Translation (WMT)*, pages 634–645, Abu Dhabi, United Arab Emirates (Hybrid), December 2022b. Association for Computational Linguistics. URL https://aclanthology.org/2022.wmt-1.60.
- Ricardo Rei, Nuno M. Guerreiro, JosA© Pombal, Daan van Stigt, Marcos Treviso, Luisa Coheur, José G. C. de Souza, and André Martins. Scaling up CometKiwi: Unbabel-IST 2023 submission for the quality estimation shared task. In Philipp Koehn, Barry Haddow, Tom Kocmi, and Christof Monz, editors, *Proceedings of the Eighth Conference on Machine Translation*, pages 841–848, Singapore, December 2023a. Association for Computational Linguistics. doi: 10.18653/v1/2023.wmt-1.73. URL https://aclanthology.org/2023.wmt-1.73.
- Ricardo Rei, Nuno M. Guerreiro, Marcos Vinícius Treviso, Luísa Coheur, Alon Lavie, and André Martins. The inside story: Towards better understanding of machine translation neural evaluation metrics. *ArXiv*, abs/2305.11806, 2023b.

- Marco Ribeiro, Sameer Singh, and Carlos Guestrin. "why should I trust you?": Explaining the predictions of any classifier. In *Proceedings of the 2016 Conference of the North American Chapter of the Association for Computational Linguistics: Demonstrations*, pages 97–101, San Diego, California, jun 2016. Association for Computational Linguistics. doi: 10.18653/v1/N16-3020. URL https://aclanthology.org/N16-3020.
- Marco Tulio Ribeiro, Sameer Singh, and Carlos Guestrin. Anchors: High-precision model-agnostic explanations. *Proceedings of the AAAI Conference on Artificial Intelligence*, 32 (1), Apr. 2018. URL https://ojs.aaai.org/index.php/AAAI/article/view/11491.
- Marco Tulio Ribeiro, Tongshuang Wu, Carlos Guestrin, and Sameer Singh. Beyond accuracy: Behavioral testing of NLP models with CheckList. In *Proceedings of the 58th Annual Meeting of the Association for Computational Linguistics*, pages 4902–4912, Online, July 2020. Association for Computational Linguistics. doi: 10.18653/v1/2020.acl-main.442. URL https://aclanthology.org/2020.acl-main.442.
- Raphael Rubino, Atsushi Fujita, and Benjamin Marie. Error identification for machine translation with metric embedding and attention. In *Proceedings of the 2nd Workshop on Evaluation and Comparison of NLP Systems*, pages 146–156, Punta Cana, Dominican Republic, November 2021. Association for Computational Linguistics. doi: 10.18653/v1/2021.eval4nlp-1.15. URL https://aclanthology.org/2021.eval4nlp-1.15.
- Swati Sachan, Jian-Bo Yang, Dong-Ling Xu, David Eraso Benavides, and Yang Li. An explainable ai decision-support-system to automate loan underwriting. *Expert Systems with Applications*, 144:113100, 2020.
- Sourav Saha, Debapriyo Majumdar, and Mandar Mitra. Explainability of text processing and retrieval methods: A critical survey. *ArXiv*, abs/2212.07126, 2022.
- Ananya B. Sai, Tanay Dixit, Dev Yashpal Sheth, Sreyas Mohan, and Mitesh M. Khapra. Perturbation CheckLists for evaluating NLG evaluation metrics. In *Proceedings of the 2021 Conference on Empirical Methods in Natural Language Processing*, pages 7219–7234, Online and Punta Cana, Dominican Republic, November 2021. Association for Computational Linguistics. doi: 10.18653/v1/2021.emnlp-main.575. URL https://aclanthology.org/2021.emnlp-main.575.
- Ananya B. Sai, Akash Kumar Mohankumar, and Mitesh M. Khapra. A survey of evaluation metrics used for nlg systems. *ACM Comput. Surv.*, 55(2), jan 2022. ISSN 0360-0300. doi: 10.1145/3485766. URL https://doi.org/10.1145/3485766.
- Hassan Sajjad, Nadir Durrani, and Fahim Dalvi. Neuron-level Interpretation of Deep NLP Models: A Survey. *Transactions of the Association for Computational Linguistics*, 10: 1285–1303, 11 2022a. ISSN 2307-387X. doi: 10.1162/tacl_a_00519. URL https://doi.org/10.1162/tacl_a_00519.
- Hassan Sajjad, Nadir Durrani, Fahim Dalvi, Firoj Alam, Abdul Khan, and Jia Xu. Analyzing encoded concepts in transformer language models. In *Proceedings of the 2022 Conference of the North American Chapter of the Association for Computational Linguistics:*

- Human Language Technologies, pages 3082-3101, Seattle, United States, July 2022b. Association for Computational Linguistics. doi: 10.18653/v1/2022.naacl-main.225. URL https://aclanthology.org/2022.naacl-main.225.
- Wojciech Samek, Thomas Wiegand, and Klaus-Robert Müller. Explainable artificial intelligence: Understanding, visualizing and interpreting deep learning models. *ITU Journal: ICT Discoveries Special Issue 1 The Impact of Artificial Intelligence (AI) on Communication Networks and Services*, 1(1):39–48, 2018. URL https://www.itu.int/en/journal/001/Pages/05.aspx.
- Thibault Sellam, Dipanjan Das, and Ankur Parikh. BLEURT: Learning robust metrics for text generation. In *Proceedings of the 58th Annual Meeting of the Association for Computational Linguistics*, pages 7881–7892, Online, jul 2020. Association for Computational Linguistics. doi: 10.18653/v1/2020.acl-main.704. URL https://www.aclweb.org/anthology/2020.acl-main.704.
- Shubham Sharma, Jette Henderson, and Joydeep Ghosh. Certifai: A common framework to provide explanations and analyse the fairness and robustness of black-box models. *Proceedings of the AAAI/ACM Conference on AI, Ethics, and Society*, 2020.
- Raksha Shenoy, Nico Herbig, Antonio Krüger, and Josef van Genabith. Investigating the helpfulness of word-level quality estimation for post-editing machine translation output. In *Proceedings of the 2021 Conference on Empirical Methods in Natural Language Processing*, pages 10173–10185, Online and Punta Cana, Dominican Republic, November 2021. Association for Computational Linguistics. doi: 10.18653/v1/2021.emnlp-main.799. URL https://aclanthology.org/2021.emnlp-main.799.
- Lucia Specia and Atefeh Farzindar. Estimating machine translation post-editing effort with HTER. In *Proceedings of the Second Joint EM+/CNGL Workshop: Bringing MT to the User: Research on Integrating MT in the Translation Industry*, pages 33–43, Denver, Colorado, USA, November 4 2010. Association for Machine Translation in the Americas. URL https://aclanthology.org/2010.jec-1.5.
- Lucia Specia, Carolina Scarton, and Gustavo Henrique Paetzold. Quality Estimation for other Applications, pages 81–113. Springer International Publishing, Cham, 2018. ISBN 978-3-031-02168-8. doi: 10.1007/978-3-031-02168-8_5. URL https://doi.org/10.1007/978-3-031-02168-8_5.
- Felix Stahlberg, Danielle Saunders, and Bill Byrne. An operation sequence model for explainable neural machine translation. In *Proceedings of the 2018 EMNLP Workshop BlackboxNLP: Analyzing and Interpreting Neural Networks for NLP*, pages 175–186, Brussels, Belgium, November 2018. Association for Computational Linguistics. doi: 10.18653/v1/W18-5420. URL https://aclanthology.org/W18-5420.
- Tianxiang Sun, Junliang He, Xipeng Qiu, and Xuanjing Huang. BERTScore is unfair: On social bias in language model-based metrics for text generation. In *Proceedings of the 2022 Conference on Empirical Methods in Natural Language Processing*, pages 3726–3739, Abu Dhabi, United Arab Emirates, December 2022. Association for Computational Linguistics. URL https://aclanthology.org/2022.emnlp-main.245.

- Xiaofei Sun, Diyi Yang, Xiaoya Li, Tianwei Zhang, Yuxian Meng, Han Qiu, Guoyin Wang, Eduard H. Hovy, and Jiwei Li. Interpreting deep learning models in natural language processing: A review. *ArXiv*, abs/2110.10470, 2021.
- Mukund Sundararajan, Ankur Taly, and Qiqi Yan. Axiomatic attribution for deep networks. In *Proceedings of the 34th International Conference on Machine Learning Volume 70*, Icml'17, pages 3319–3328. JMLR.org, 2017.
- Shimin Tao, Su Chang, Ma Miaomiao, Hao Yang, Xiang Geng, Shujian Huang, Min Zhang, Jiaxin Guo, Minghan Wang, and Yinglu Li. CrossQE: HW-TSC 2022 submission for the quality estimation shared task. In *Proceedings of the Seventh Conference on Machine Translation (WMT)*, pages 646–652, Abu Dhabi, United Arab Emirates (Hybrid), December 2022. Association for Computational Linguistics. URL https://aclanthology.org/2022.wmt-1.61.
- Ian Tenney, Patrick Xia, Berlin Chen, Alex Wang, Adam Poliak, R Thomas McCoy, Najoung Kim, Benjamin Van Durme, Sam Bowman, Dipanjan Das, and Ellie Pavlick. What do you learn from context? probing for sentence structure in contextualized word representations. In *International Conference on Learning Representations*, 2019. URL https://openreview.net/forum?id=SJzSgnRcKX.
- Brian Thompson and Matt Post. Automatic machine translation evaluation in many languages via zero-shot paraphrasing. In *Proceedings of the 2020 Conference on Empirical Methods in Natural Language Processing (EMNLP)*, pages 90–121, Online, November 2020. Association for Computational Linguistics. doi: 10.18653/v1/2020.emnlp-main.8. URL https://aclanthology.org/2020.emnlp-main.8.
- Ehsan Toreini, Mhairi Aitken, Kovila Coopamootoo, Karen Elliott, Carlos Gonzalez Zelaya, and Aad van Moorsel. The relationship between trust in ai and trustworthy machine learning technologies. In *Proceedings of the 2020 Conference on Fairness, Accountability, and Transparency*, pages 272–283, 2020.
- Hugo Touvron, Thibaut Lavril, Gautier Izacard, Xavier Martinet, Marie-Anne Lachaux, Timothée Lacroix, Baptiste Rozière, Naman Goyal, Eric Hambro, Faisal Azhar, Aurelien Rodriguez, Armand Joulin, Edouard Grave, and Guillaume Lample. Llama: Open and efficient foundation language models. arXiv preprint arXiv:2302.13971, 2023.
- Marcos Treviso, Nuno M. Guerreiro, Ricardo Rei, and André F. T. Martins. IST-unbabel 2021 submission for the explainable quality estimation shared task. In *Proceedings of the 2nd Workshop on Evaluation and Comparison of NLP Systems*, pages 133–145, Punta Cana, Dominican Republic, November 2021. Association for Computational Linguistics. doi: 10.18653/v1/2021.eval4nlp-1.14. URL https://aclanthology.org/2021.eval4nlp-1.14.
- Marco Turchi, Antonios Anastasopoulos, José G. C. de Souza, and Matteo Negri. Adaptive quality estimation for machine translation. In *Proceedings of the 52nd Annual Meeting of the Association for Computational Linguistics (Volume 1: Long Papers)*, pages 710–720, Baltimore, Maryland, June 2014. Association for Computational Linguistics. doi: 10.3115/v1/P14-1067. URL https://aclanthology.org/P14-1067.

- Jennifer Wortman Vaughan and Hanna Wallach. A Human-Centered Agenda for Intelligible Machine Learning. In *Machines We Trust: Perspectives on Dependable AI*. The MIT Press, 08 2021. ISBN 9780262366212. doi: 10.7551/mitpress/12186.003.0014. URL https://doi.org/10.7551/mitpress/12186.003.0014.
- Soniya Vijayakumar. Interpretability in activation space analysis of transformers: A focused survey. ArXiv, abs/2302.09304, 2023.
- Giulia Vilone and Luca Longo. Notions of explainability and evaluation approaches for explainable artificial intelligence. *Information Fusion*, 76:89–106, 2021. ISSN 1566-2535. doi: https://doi.org/10.1016/j.inffus.2021.05.009. URL https://www.sciencedirect.com/science/article/pii/S1566253521001093.
- Doan Nam Long Vu, Nafise Sadat Moosavi, and Steffen Eger. Layer or representation space: What makes BERT-based evaluation metrics robust? In *Proceedings of the 29th International Conference on Computational Linguistics*, pages 3401–3411, Gyeongju, Republic of Korea, October 2022. International Committee on Computational Linguistics. URL https://aclanthology.org/2022.coling-1.300.
- Jiaan Wang, Yunlong Liang, Fandong Meng, Zengkui Sun, Haoxiang Shi, Zhixu Li, Jinan Xu, Jianfeng Qu, and Jie Zhou. Is ChatGPT a good NLG evaluator? a preliminary study. In Yue Dong, Wen Xiao, Lu Wang, Fei Liu, and Giuseppe Carenini, editors, *Proceedings of the 4th New Frontiers in Summarization Workshop*, pages 1–11, Singapore, December 2023. Association for Computational Linguistics. doi: 10.18653/v1/2023.newsum-1.1. URL https://aclanthology.org/2023.newsum-1.1.
- Lijie Wang, Yaozong Shen, Shuyuan Peng, Shuai Zhang, Xinyan Xiao, Hao Liu, Hongxuan Tang, Ying Chen, Hua Wu, and Haifeng Wang. A fine-grained interpretability evaluation benchmark for neural NLP. In *Proceedings of the 26th Conference on Computational Natural Language Learning (CoNLL)*, pages 70–84, Abu Dhabi, United Arab Emirates (Hybrid), December 2022. Association for Computational Linguistics. URL https://aclanthology.org/2022.conll-1.6.
- Jason Wei, Xuezhi Wang, Dale Schuurmans, Maarten Bosma, brian ichter, Fei Xia, Ed H. Chi, Quoc V Le, and Denny Zhou. Chain of thought prompting elicits reasoning in large language models. In Alice H. Oh, Alekh Agarwal, Danielle Belgrave, and Kyunghyun Cho, editors, Advances in Neural Information Processing Systems, 2022. URL https://openreview.net/forum?id=_VjQlMeSB_J.
- Sarah Wiegreffe and Ana Marasovic. Teach me to explain: A review of datasets for explainable natural language processing. In *Thirty-fifth Conference on Neural Information Processing Systems Datasets and Benchmarks Track (Round 1)*, 2021. URL https://openreview.net/forum?id=ogNcxJn32BZ.
- Sarah Wiegreffe and Yuval Pinter. Attention is not not explanation. In *Proceedings of the 2019 Conference on Empirical Methods in Natural Language Processing and the 9th International Joint Conference on Natural Language Processing (EMNLP-IJCNLP)*, pages 11–20, Hong Kong, China, nov 2019. Association for Computational Linguistics. doi: 10.18653/v1/D19-1002. URL https://aclanthology.org/D19-1002.

- Lijun Wu, Fei Tian, Tao Qin, Jianhuang Lai, and Tie-Yan Liu. A study of reinforcement learning for neural machine translation. In *Proceedings of the 2018 Conference on Empirical Methods in Natural Language Processing*, pages 3612–3621, Brussels, Belgium, October-November 2018. Association for Computational Linguistics. doi: 10.18653/v1/D18-1397. URL https://aclanthology.org/D18-1397.
- Tongshuang Wu, Marco Tulio Ribeiro, Jeffrey Heer, and Daniel Weld. Polyjuice: Generating counterfactuals for explaining, evaluating, and improving models. In *Proceedings of the 59th Annual Meeting of the Association for Computational Linguistics and the 11th International Joint Conference on Natural Language Processing (Volume 1: Long Papers)*, pages 6707–6723, Online, August 2021. Association for Computational Linguistics. doi: 10.18653/v1/2021.acl-long.523. URL https://aclanthology.org/2021.acl-long.523.
- Wenda Xu, Danqing Wang, Liangming Pan, Zhenqiao Song, Markus Freitag, William Wang, and Lei Li. INSTRUCTSCORE: Towards explainable text generation evaluation with automatic feedback. In Houda Bouamor, Juan Pino, and Kalika Bali, editors, *Proceedings of the 2023 Conference on Empirical Methods in Natural Language Processing*, pages 5967–5994, Singapore, December 2023. Association for Computational Linguistics. doi: 10.18653/v1/2023.emnlp-main.365. URL https://aclanthology.org/2023.emnlp-main.365.
- Shunyu Yao, Dian Yu, Jeffrey Zhao, Izhak Shafran, Tom Griffiths, Yuan Cao, and Karthik Narasimhan. Tree of thoughts: Deliberate problem solving with large language models. In A. Oh, T. Neumann, A. Globerson, K. Saenko, M. Hardt, and S. Levine, editors, Advances in Neural Information Processing Systems, volume 36, pages 11809–11822. Curran Associates, Inc., 2023. URL https://proceedings.neurips.cc/paper_files/paper/2023/file/271db9922b8d1f4dd7aaef84ed5ac703-Paper-Conference.pdf.
- Weizhe Yuan, Graham Neubig, and Pengfei Liu. Bartscore: Evaluating generated text as text generation. In M. Ranzato, A. Beygelzimer, Y. Dauphin, P.S. Liang, and J. Wortman Vaughan, editors, *Advances in Neural Information Processing Systems*, volume 34, pages 27263–27277. Curran Associates, Inc., 2021. URL https://proceedings.neurips.cc/paper/2021/file/e4d2b6e6fdeca3e60e0f1a62fee3d9dd-Paper.pdf.
- Chrysoula Zerva, Frédéric Blain, Ricardo Rei and Piyawat Lertvittayakumjorn, José G. C. de Souza, Steffen Eger, Diptesh Kanojia, Duarte Alves, Constantin Orăsan, Marina Fomicheva, André F. T. Martins, and Lucia Specia. Findings of the wmt 2022 shared task on quality estimation. In *Proceedings of the Seventh Conference on Machine Translation*, Abu Dhabi, December 2022. Association for Computational Linguistics.
- Tianyi Zhang, Varsha Kishore, Felix Wu, Kilian Q. Weinberger, and Yoav Artzi. Bertscore: Evaluating text generation with bert. In *International Conference on Learning Representations*, 2020a. URL https://openreview.net/forum?id=SkeHuCVFDr.
- Yunfeng Zhang, Q Vera Liao, and Rachel KE Bellamy. Effect of confidence and explanation on accuracy and trust calibration in ai-assisted decision making. In *Proceedings of the 2020 Conference on Fairness, Accountability, and Transparency*, pages 295–305, 2020b.

- Wei Zhao, Maxime Peyrard, Fei Liu, Yang Gao, Christian M. Meyer, and Steffen Eger. MoverScore: Text generation evaluating with contextualized embeddings and earth mover distance. In *Proceedings of the 2019 Conference on Empirical Methods in Natural Language Processing and the 9th International Joint Conference on Natural Language Processing (EMNLP-IJCNLP)*, pages 563–578, Hong Kong, China, nov 2019. Association for Computational Linguistics. doi: 10.18653/v1/D19-1053. URL https://www.aclweb.org/anthology/D19-1053.
- Wei Zhao, Goran Glavaš, Maxime Peyrard, Yang Gao, Robert West, and Steffen Eger. On the limitations of cross-lingual encoders as exposed by reference-free machine translation evaluation. In *Proceedings of the 58th Annual Meeting of the Association for Computational Linguistics*, pages 1656–1671, Online, jul 2020. Association for Computational Linguistics. URL https://www.aclweb.org/anthology/2020.acl-main.151.
- Wei Zhao, Michael Strube, and Steffen Eger. DiscoScore: Evaluating text generation with BERT and discourse coherence. In Andreas Vlachos and Isabelle Augenstein, editors, Proceedings of the 17th Conference of the European Chapter of the Association for Computational Linguistics, pages 3865–3883, Dubrovnik, Croatia, May 2023. Association for Computational Linguistics. doi: 10.18653/v1/2023.eacl-main.278. URL https://aclanthology.org/2023.eacl-main.278.
- Julia El Zini and Mariette Awad. On the explainability of natural language processing deep models. ACM Comput. Surv., 55(5), dec 2022. ISSN 0360-0300. doi: 10.1145/3529755. URL https://doi.org/10.1145/3529755.
- Vilém Zouhar, Shehzaad Dhuliawala, Wangchunshu Zhou, Nico Daheim, Tom Kocmi, Yuchen Eleanor Jiang, and Mrinmaya Sachan. Poor man's quality estimation: Predicting reference-based MT metrics without the reference. In *Proceedings of the 17th Conference of the European Chapter of the Association for Computational Linguistics*, pages 1311–1325, Dubrovnik, Croatia, May 2023. Association for Computational Linguistics. URL https://aclanthology.org/2023.eacl-main.95.